Table of Contents

Color scheme

Table 1 of 3: Major Code Headcount at Fall Census by College Division & Departmental Unit

Table 2 of 3: Major Code Headcount at Spring Census by College Division & Departmental Unit



Table 3 of 3: Major Code Headcount at <u>Summer</u> Census by College Division & Departmental Unit







		y College Division & Departmental Unit						Censu				-	ear diff		ear diff	-	ear diff
e Division	Departmental Unit	Major code						2021	2022	2023	2024	diff	%chg	diff	%chg	diff	%chg
		B12L Business Administration	18	5	1	0	0	-	182	287	340	53	18.5%				
		B12O General Business	81	94	103	87	89	73	2		0		-100.0%		-100.0%		-100.
		B12P General Business		214		167	153		1	0	0	0	n/a		-100.0%		-100.
		B12T Business Administration	0	0	0	0	0		104		174	42	31.8%	70			
	100602 Bus Adm MBA	G14A Business Administration	0	1	0	0	0	0	0	0	0	0	n/a	0	n/a	0	
		G14O Business Administration	188	180		123	113		128	110	110	0			-14.1%		-2.
		G14V Business Administration	0	0	37	75	89	79	81	71	68	-3	-4.2%	-13			-23.
		G42B Nondeg A-Adm	7	22	25	24	25		20	20	19	-1	-5.0%	-1		-6	-24.
		G62B Nondeg B-Adm	0	3	1	1	0		1	0	0	0	n/a		-100.0%	0	
	100603 Bus Adm EMBA	G14X Executive MBA	15	0	0	13	12		0	0		22	n/a		n/a		83
	109901 Business Other	B100 Pre-Business	0	1	14	12	7		1	7		-5	-71.4%		100.0%	-5	-71
		B10P Pre-Business	0	15	18	19	5		1	0	0	0	n/a		-100.0%	-5	
	316-51861	N004 13.99% (CAA 33148 0 (1Tel831 d) 4 1TW 2.8g1-13.T0d (0)Tj\#\19168	P @M1T	298T0v	1505008	(313B)ATF)E	ZEM (5104B)	0002891	581)37j/EPN	45/102917 046	720 BA	59 ₹(3 3 15 ©	40.9ge.g	(1usE)71316eE	19 (B D.C)	02 309

Table 1 of 3: Major C	ode Headcount at Fall Cens	sus by College Division & Departmental Unit	Year	of Fall C	Census			2-ye	ar diff	3-ye	ear diff	5-у	ear diff
College Division	Departmental Unit	Major code	2016 2017 2018 2019	2020 2	2021 20	2023	2024	diff	%chg	diff	%chg	diff	%chg

		College Division & Departmental Unit						Census					ar diff		ear diff		ear dif
Division	Departmental Unit	Major code	2016	2017	2018	2019	2020	2021	2022	2023	2024	diff	%chg	diff	%chg	diff	%ch
		G10Q Biomedical Engineering MS-PhD	0	0	0	0	1	2	3	5	5	0	0.0%	2	66.7%	4	400
		G10R Biomedical Engineering BS-PhD	0	0	0	0	1	1	1	0	0	0	n/a	-1	-100.0%	-1	-100
		G34K Biomedical Engineering	0	5	14	14	13	16	9	10	9	-1	-10.0%	0		-4	-30
		G34L Biomedical Engineering (Accel)	0	0	3	4	4	6	1	5	3	-2	-40.0%	2	200.0%	-1	-25
	300601 Applied Engineering	E19A Engineering Technology	92	134	145	128	106	104	93	57	30	-27	-47.4%	-63	-67.7%	-76	-71
		E19B Applied Engineering	0	0	0	0	0	0	0	28	55	27	96.4%	55	n/a	55	
		E19O Engineering Technology	0	4	1	2	2	3	1	0	0	0	n/a	-1	-100.0%	-2	-100
	300701 Computing	E21A Applied Computing	0	0	0	31	70	90	67	40	16	-24	-60.0%	-51	-76.1%	-54	-77
		E22A Cybersecurity	0	0	0	0	0	0	12	73	144	71	97.3%	132	1100.0%	144	
		G35B Computer Networking	55	46	30	12	15	6	1	0	0	0	n/a		-100.0%		-100
		G35E Computing	0		0		0		92	51		-34			-81.5%		
		G44N Nondeg A-Computer Networking	0	2	0	0	0	0	0	0	0	0	n/a	0			
	300702 Computer Science	E31A Computer Science BS	343			390	409	417		448	412		-8.0%	-30	-6.8%	3	(
		G35A Computer Science															
		Coort Compater Colonics															



le 1 of 3: Major C	Code Headcount at Fall Census by	y College Division & Departmental Unit						Census				2-y€	ear diff	3-y€	ear diff	5-у	ear diff
ege Division	Departmental Unit	Major code	2016 2	2017 2	2018 20	19	2020	2021	2022	2023	2024	diff	%chg	diff	%chg	diff	%chg
	400202 Music History Theory	<i>1</i> &															
	Comp	F13B Music Theory-Comp-Keyboard	2	0	0	0	0	0	0	0	0	0	n/a	0	n/a	0	
	•	F13C Mus Th-Comp-Winds-Percussion	1	1	1	1	0	0	0	0			n/a	0			
		F13D Music Theory-Comp-Strings	1	1	1	0	0	0	0	0			n/a	0			
		F13E Music Theory-Comp-Vocal	1	0	0	0	0	0	0	0			n/a	0			
		F13G Music Composition	3	4	0	1	1	3	8	8			11/4	Ŭ	11,0		
		1 130 Music Composition	3	-	U		•	3	U	U	Wi						



le 1 of 3: Major Co	ode Headcount at Fall Census by	College Division & Departmental Unit				Year	of Fall	Censu	S			2-ye	ear diff		ear diff		ear dif
lege Division	Departmental Unit	Major code	2016	2017	2018	2019	2020	2021	2022	2023	2024	diff	%chg	diff	%chg	diff	%ch
		H12F Dental Hygiene-Completion	32	47	68	80	71	58	51	71	69	-2	-2.8%	18	35.3%	-2	-2
	500301 Health Science	G46A Nondeg A- Health Sciences	4	2	4	3	2	1	0	0	1	1	n/a	1	n/a	-1	-50
		H28H Health Science G15A Health Administration	130	128	130	162			162	166	163	-3	-1.8%	1	0.6%	34	26
	500302 Health Management	G15A Health Administration	0	0	4	14	28		39	43		0	0.0%				53
		G15B Health Administration (Accel)	0			1				4					200.0%	2	50
		G46H 2002nde grafijh kalitik kyd Aroli QXWC7				•	•	Ū	=	•		_	00.070	•	200.070	_	
1 40		0 1011 <u>202</u> 100 go op 002 20 go 10.27 (11 0 1		,													

0

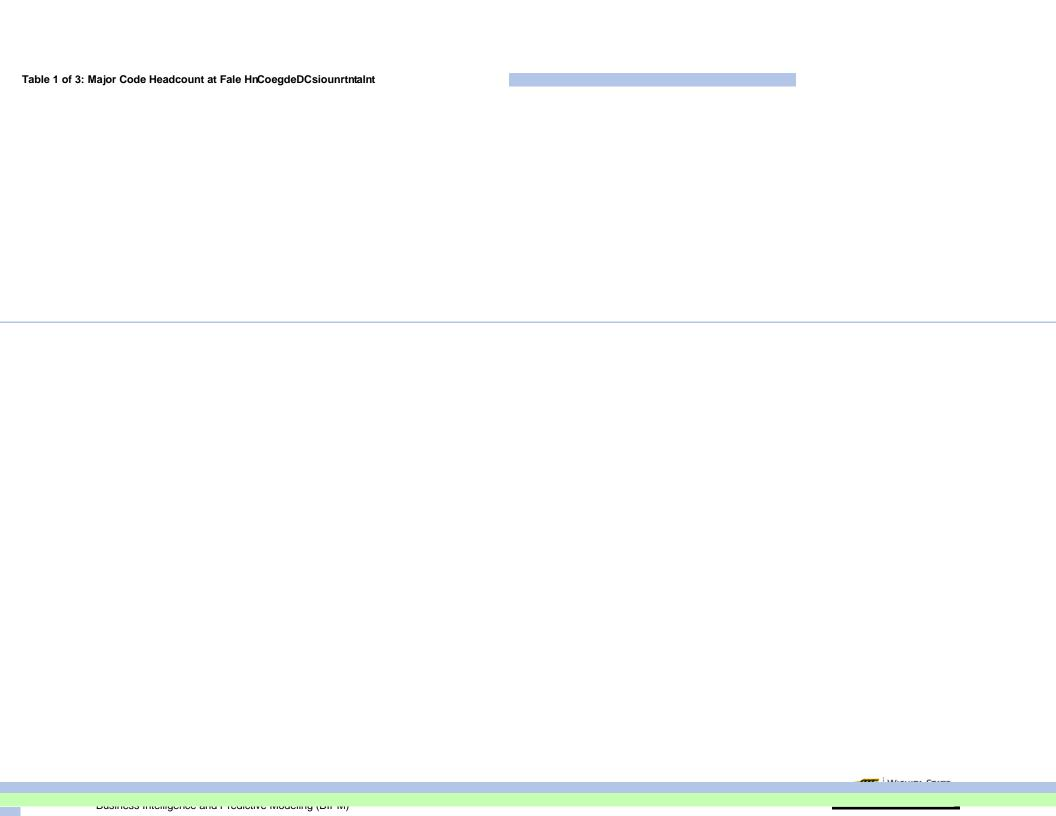


Table 1 of 3: Major Code Headcount at Fall Census by College Division & Departmental Unit College Division **Departmental Unit** Major code

Year of Fall Census 2016 2017 2018 2019 2020 2021 2022 2023 2024 diff %ch1TUnit

2-year diff

3-year diff


5-year diff

Year of Fall Census

2-year diff

3-year diff

5-year diff







Division		sus by College Division & Departmental Un						ng Cer					•	ar diff		ear diff	•	ear dif
	Departmental Unit	Major code	2015 2										diff	%chg	diff	%chg	diff	%ch
		D22S Earth and Space Science 6-12	8	6	8	10	6	8	6	7	7	3	-4	-57.1%	-4	-57.1%	-5	-62.
		D23F PreK-12 French	0	2	5	4	4	1	1	3	2	1	-1	-50.0%	-2		0	0.
		D23N PreK-12 Spanish	9	8	4	8	9	11	6	6	5	3	-2	-40.0%	-3	-50.0%	-8	-72.
		D24E English/Language Arts 5-8	0	0	0	0	0	0	0	0	0	1	1	n/a	1	n/a	1	
		D24F English/Science 5-8 (Middle)	2	5	1	1	0	0	0	0	3	2	-1	-33.3%	2	n/a	2	
		D24J History/English 5-8 (Middle)	3	2	4	4	4	3	4	3	3	4	1	33.3%	1	33.3%	1	33
		D24K History/Math 5-8 (Middle)	0	1	1	0	0	2	1	1	1	0	-1	-100.0%		-100.0%	-2	-100
		D24L History/Science 5-8 (Middle)	1	1	1	3	1	2	0	2	2	3	1	50.0%	1	50.0%	1	50
		D24M Mathematics 5-8	39	37	31	27	19	24	24	14	8	9	1	12.5%	-5		-15	-62
		D24N Math/English 5-8 (Middle)	3	1	1	1	1	0	0	0	0	0	0	n/a	0	n/a	0	
		D24P Science/Math 5-8 (Middle)	8	5	4	4	1	2	2	1	1	1	0	0.0%	0	0.0%	-1	-50
		D24S Science 5-8	4	5	10	6	4	3	4	2	0	0	0	n/a	-2	-100.0%	-3	-100
		G17N Curriculum and Instruction	35	34	10	1	1	1	0	0	0	0	0	n/a	0	n/a	-1	-100
		G17V Learning & Instr Design	0	14	15	24	23	14	21	24	32	33	1	3.1%	9	37.5%	19	135
		G17Z Learning & Instr Design	0	2	10	10	7	7	11	4	4	1	-3	-75.0%	-3	-75.0%	-6	
		G41B Nondeg A-El Ed	2	1	1	1	0	0	0	0	0	0	0	n/a	0	n/a	0	
		G41P Nondeg A-Curriculum & Instrtn	11	19	15	18	0	0	0	0	0	0	0	n/a	0	n/a	0	
		G41X Nondeg A-Learng & Instr Design		0	1	1	22	23	18	9	7	10	3	42.9%	1		-13	-56
		G61P Nondeg B-Curriculum & Instrtn	1	8	1	2	0	0	0	0	0	0	0	n/a	0	n/a	0	
		G61X Nondeg B-Learng & Instr Design		0	7	6	25	4		163	164		-32	-19.5%		-19.0%		3200
	200203 Master1%	continuinacy 2 Learning a men 2001g.	Ū		•		_0	•				. 0_		101070	٠.	10.070	0	0_0.
	_																	

		y College Division & Departmental Uni				rear c	of Spri	ng ce	IISUS				2-y	ear diff	J-y	ear diff		ear di
n	Departmental Unit	Major code	2015	2016	2017	2018	2019	2020	2021	2022	2023	2024	diff	%chg	diff	%chg	diff	%ch
		G10C Aerospace Engineering MS-PhD	14		16	17	20	17	14	11	10	9	-1	-10.0%	-2	-18.2%	-8	-47.
		G10K Aerospace Engineering BS-PhD		0	0	0	0	0	3	5	5	2	-3		-3		2	
		G34F Aerospace Engineering	103	101	93	80	69	60	39	38	47	42		-10.6%				
		G44B Nondeg A-Aerospace Engr	3		1	3	1	1	0	1	1	0		-100.0%		-100.0%		-100
		G64B Nondeg B-Aerospace Engr	5		4	3	1	0	0	0	0	0	0	n/a			0	
	300201 Electrical Engineering	E12B Electrical Engineering	222			190		170	158	166		153		-6.1%				-10
		G10F Electrical Engineering	7	3	1	2		0	0	0	0	0		n/a	0		0	
		G10G Elec Engr & Comp Sci (MS-PhD)			34	40		39	40	42	37	35		-5.4%	-7	-16.7%	-4	-10
		G10H Elec Engr & Comp Sci (BS-PhD)	0		1			0		4	6	9				125.0%	9	
													_				-	



able 2 of 3: Major ollege Division	Departmental Unit	Major code	2015	2016		Year o	2010	2020	2021	2022	2023	2024	diff	%chg	diff	%chq	diff	%cho
ollege Division	Departmental Onit	G35B Computer Networking	154	50	56	50	2019	2020	18	3	0	0	0	n/a	_	-100.0%	-20	
		G35E Computing	0	0	0	0	0	0	0	42	82	30	-52	-63.4%	-12	-28.6%	30	-100.0
		G45E Nondeg A-Computing	0	0	0	0	0	0	0	1	02	0	0	n/a		-100.0%	0	
	300702 Computer Science	A31A Computer Science BS	1	0	0	0	0	0	0	0	0	0	0	n/a	0	n/a	0	
	300702 Computer Science	A31K Genl Studies Computer Science	1	0	0	0	0	0	0	0	0	0	0	n/a	0	n/a	0	
		E31A Computer Science BS	256	258	305	336	341	359	370	396	397	408	11	2.8%	12	3.0%	49	13.6
		G35A Computer Science	77	87	64	56	67	84	114	531	748		-382		-165	-31.1%	282	
		G35C Computer Science (Accel)	0	0	04	0	0	1	0	3	2	1	-302	-50.0%	-103	-66.7%	0	
			1	0	0	0	0	1	0	0	0	0	0		0	-00.7% n/a		-100.
		G45B Nondeg A-Computer Science		1	0	0	0	0			0	0	0	n/a n/a	0		0	
	300703 Data Science	G65B Nondeg B-Computer Science G35G Data Science	0		-	0	-	0	0	0	212	135	-77	-36.3%	65	n/a 92.9%	135	
				0	0 56	36	23	22	0	70		14	-// -5		-10		-8	
	309901 Engineering Other	E10P Undecided Engineering	81	68 2	4	36 1			28	24	19	0		-26.3% -100.0%		-41.7%		-36. -100.
		E99A Nondeg EN Prior UG Degree	6			0	0	0	5		2	3	-3 1		-3 3	-100.0%	-2	
		G34P Materials Engineering	0	0	0	0			0	0		0		50.0%	-	n/a		-100.
Fine Auto	400404 Otto U. A.	G48E Graduate Badge Program - EN		0	0		3	2	0	0	0		0	n/a	0	n/a		
Fine Arts	400101 Studio Art	F16A Art-Painting Emphasis	11	4	2	0	0	0	0	0	0	0	0	n/a	0	n/a	0	
		F16B Art-Printmaking Emphasis	3	2	0	0	0	0	0	0	0	0	0	n/a	0	n/a	0	
		F16C Art-Ceramics Emphasis	3	1	0	0	0	0	0	0	0	0	0	n/a	0	n/a	0	
		F16D Art-Sculpture Emphasis	1	1	2	1	0	0	0	0	0	0	0	n/a	0	n/a	0	
		F16F Art - Studio Art	0	24	29	32	22	20	13	16	18	26	8	44.4%	10	62.5%	6	
		F18A Art Emphasis	21	28	15	13	149	146	131	141	148	159	11	7.4%	18	12.8%	13	
		F18F Pre-Art & Design	173	148	158	148	1	0	0	0	0	0	0	n/a	0	n/a	0	
		G13A Art-Painting	3	3	4	4	2	4	4	4	1	1	0	0.0%	-3	-75.0%	-3	
		G13B Art-Ceramics	5	5	5	4	4	4	5	3	3	4	1	33.3%	1	33.3%	0	
		G13C Art-Printmaking	4	3	1	1	0	1	1	1	2	4	2	100.0%	3	300.0%		300.
		G13D Art-Sculpture	2	1	2	1	1	3	3	4	4	1	-3	-75.0%	-3	-75.0%	-2	
		G13F Art-Photo Media	0	0	2	0	1	1	1	1	1	3	2	200.0%	2	200.0%	2	
		G43A Nondeg A-Art	2	2	2	3	2	2	1	2	1	1	0	0.0%	-1	-50.0%	-1	
		G63A Nondeg B-Art	1	1	1	0	0	0	0	0	0	0	0	n/a	0	n/a	0	
	400102 Art Education	F16E Art Education Emphasis PK-12	9	8	11	13	11	10	15	15	9	17	8	88.9%	2	13.3%	7	70.
	400103 Graphic Design	F17A Graphic Design	38	39	35	34	40	51	46	41	43	45	2	4.7%	4	9.8%	-6	-11.
	400104 Art History	F18B Art History Emphasis	2	6	5	5	8	4	3	1	2	3	1	50.0%		200.0%	-1	-25.
	400201 Music Education	F23D PK-12 Music-Special Music Ed	9	11	8	8	7	6	7	6	3	7	4	133.3%	1	16.7%	1	16.
		F23I PK-12 Music-Instrumental	34	30	33	27	30	30	22	31	31	32	1	3.2%	1	3.2%	2	
		F23K PK-12 Keyboard	2	3	1	1	3	2	2	2	1	3	2	200.0%	1	50.0%	1	50.
		F23V PK-12 Music-Vocal	19	18	20	24	31	28	34	35	27	28	1	3.7%	-7	-20.0%		



o Division	Departmental Unit	nsus by College Division & Departmental Uni	Year of Spring Census	2022 2024 diff % ch/	a diff % cha diff % ch	na
e Division	Departmental Onit	Major code 2015 2 F13D Music \\Tah\u00e4my-\Q05β-\$0m\u00e3\u00e3sef:70(p-)\u00cc0.0\u00e3	2010 2017 2010 2019 2020 2021 2022	2023 2024 UIII %CII	y uni %crig uni %cri	<u>19</u>
		F13D wiusic viznestory-togo on p-somolog set: 10(p-) w. was	780C53UIC(U) I JESWIC / PARWI.32 WET4 / 188.7 (QUC	53 TO(0) THENVIC /E AVI.32 F	1988 1) IUENIC / PNASTICIDUENIC / P	17/4831
		F13E Mousic Therefay-Col[m/p)-9/60c/all JIMENIC 2841 CIE) 1/3 1/2mp-VocalEMC /P &6 10.32 ref0.5/3	0.10.706 rg10.816 0.314	rg15.3 10.32 ref0.570IEMC /P i	rgd(



ദ: Major C	ode Headcount at Spring Cei	nsus by College Division & Departmer	itai Uni			Year o	oi əpi	ing Ce	HISUS				2-y	ear diff	э-уе	ar diff	5-уе	ar di
Division	Departmental Unit	Major code	2015	2016	2017	2018	2019	2020	2021	2022	2023	2024	diff	%chg	diff	%chg	diff	%ch
		H28H Health Science	114	114	131	131	156	151	145	149	158	143	-15	-9.5%	-6	-4.0%	-8	-5.



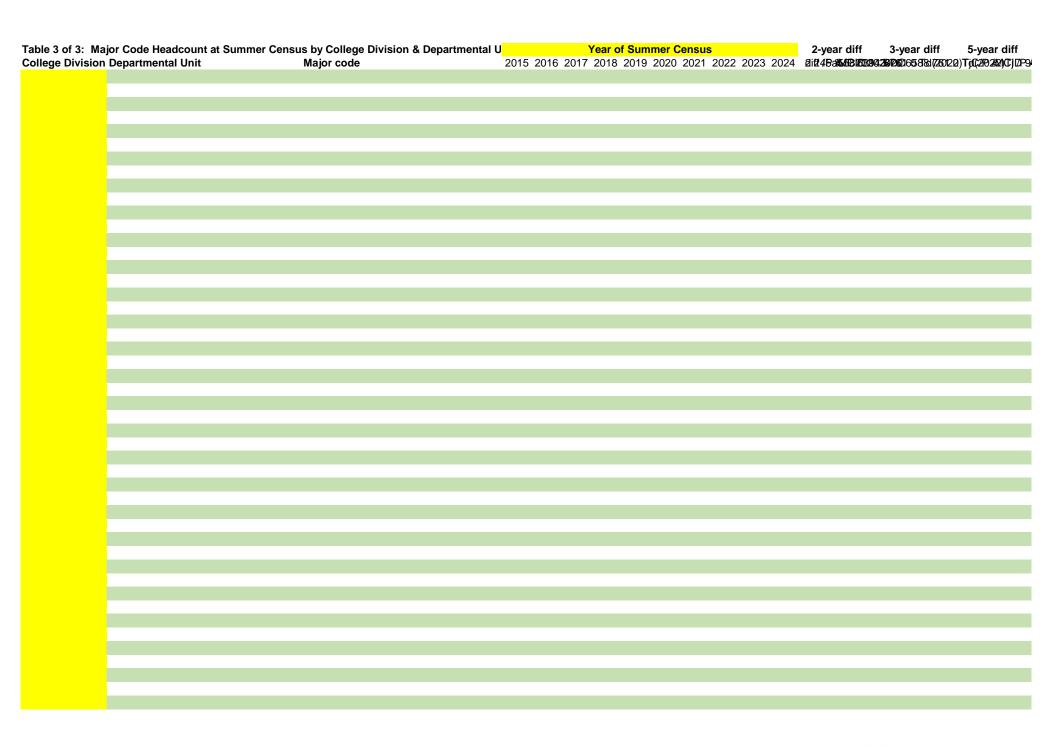


<u>- 0. 0a</u> jo. 0	oue neaucount at Spring Cei	nsus by College Division & Departmer	ital Uni Year of Spring Cens		2-year diff	3-year diff	5-year
ege Division	Departmental Unit	Major code	2015 2016 2017 2018 2019 2020 20	21 2022 2023 2024	diff %chg	diff %chg	diff %
		•					





Table 2 of 3: Major	Code Headcount at Spring Cer	nsus by College Division & Department				ring Censu		ear diff		ear diff				
College Division	Departmental Unit	Major code	2015 20	16 2017	2018 2019	2020 202	1 2022	2023 2024	diff	%chg	diff	%chg	diff	%chg
		•												





Departmental Unit	r Census by College Division & Depart Major code	2015	2016 2047	2010	Summer C 2019 2020	2024 2	022 201	22 2024	4iff	ear diff	diff	ar diff %chg	đi:
100603 Bus Adm EMBA	G14X Executive MBA	2015 4	15 C) 0	0 12	0	022 202	0 0		%cng n/a	0		
109901 Business Other	B100 Pre-Business		0 0							-100.0%		n/a	
	MCID 18164150 BURGE-181850 ness) Td(-6) 13/3/4/19	O O O O O O O O O O O O O O O O O O O			12.00000	2 60 6	U MMME/IBAT/XI		-J	- 100.076	o de la compansión de l	II/a	1 M 14
-0120(-0)1J20P A	VICID 10 10 10 10 10 10 10 10 10 10 10 10 10	THE WEET PHISO DUC	,22300 BDU	2.7000	12-000-23	3-69-6	TRANSPORTED IVI)		Ámesní másu:	HOUSE STREET, LEAVE		Marketon C. des.	/4±30



•	us by College Division & Departmental L		0040					<mark>ensus</mark>		0000	0004	•	ear diff	. ,	ear diff	5-y	
Departmental Unit	Major code	2015		2017						2023	2024	diff	%chg	diff	%chg	diff	%
	G61U Nondeg B-Teaching	0	3	1	0	0	0	0	0	1	1	0	0.0%	1	n/a	1	
200301 Special Education	G17L Special Education-Functional	12	5	1	0	0	0	0	0	0	0	0	n/a	0	n/a	0	
	G17O Special Education-Adaptive	21	12	3	1	0	0	0	0	0	0	0	n/a	0	n/a	0	
	G17R Special Education - Gifted	2	2	2	1	0	0	0	0	0	0	0	n/a	0	n/a	0	
	G17X Special Ed-Early Chlhd Unified	8	5	3	3	4	2	0	0	0	0	0	n/a	0	n/a	-2	
	G18B Special Educ - High Incidence	0	0	0	24	33	32	26	27	39	30	-9	-23.1%	3	11.1%	-2	
	G18C Special Educ - Low Incidence	0	0	0	17	17	19	16	24	20	20	0	0.0%	-4	-16.7%	1	
	G18D Special Educ-High Inc Alt Cert	0	0	0	0	25	42	54	44	36	46	10	27.8%	2	4.5%	4	
	G18E Teaching-Early Childhd Unified	0	0	0	0	0	0	9	12	17	15	-2	-11.8%	3	25.0%	15	
	G18G Special Education - Gifted	0	0	0	1	2	0	0	0	0	0	0	n/a	0	n/a	0	
	G18H Special Educ - High Incidence	0	4	9	1	1	10	7	9	4	6	2	50.0%	-3	-33.3%	-4	
	G18L Special Educ - Low Incidence	0	8	11	1	0	8	4	1	6	6	0	0.0%	5	500.0%	-2	
	G18P Special Ed-Early Chlhd Unified	0	0	0	0	0	0	5	5	7	8	1	14.3%	3	60.0%	8	
	G41K Nondeg A-Special Education	7	3	7	10	7	6	5	0	8	5	-3	-37.5%	5	n/a	-1	
	G61K Nondeg B-Special Education	0	0	1	0	0	0	0	0	0	0	0	n/a	0	n/a	0	
200302 Teacher Apprentice	D21X ECU/Elementary Educ Apprentice	0	0	33	215	443	530	499	507	544	595	51	9.4%	88	17.4%	65	
200401 Human Performance Studies	D13M Exercise Science	110	111	92	88	95	91	89	76	70	73	3	4.3%	-3	-3.9%	-18	
	D13P Pre-Athletic Training	0	0	0	1	1	1	0	0	0	0	0	n/a	0	n/a	-1	-
	D13T Athletic Training	4	14	10	12	17	15	8	8	5	0	-5	-100.0%	-8	-100.0%	-15	
	G17Y Exercise Science	10	9	13	12	4	3	1	2	2	3	1	50.0%	1	50.0%	0	
	G18M Exercise Science (Accel)	0	0	0	0	0	0	0	0	1	0	-1	-100.0%	0	n/a	0	
	G18T Athletic Training	0	0	0	0	0	0	0	0	3	9	6	200.0%	9	n/a	9	
	G61Y Nondeg B-Exercise Science	0	0	7	0	0	0	0	0	0	0	0	n/a	0	n/a	0	
	D13R Sport Management	64	77	79	84	75	70	73	64	64	66	2	3.1%	2	3.1%	-4	
200501 Sport Management	Disk sport Management			22	19	22	21	14	6	9	2	-7	-77.8%	-4	-66.7%	-19	
200501 Sport Management	G17T Sport Management	18	18	22	10							_					
200501 Sport Management	i ü	18 0	18	0	0	0	0	0	0	1	1	0	0.0%	1	n/a	1	
200501 Sport Management	G17T Sport Management					0	0	0	0	1	1	0	0.0%	1	n/a n/a	1	



7. 3. Major Code Headcount at Sunni	ner Census by College Division & Departmental	U		. 0	ar of S	<i>-</i>						_ ,	ear diff	٠,	ear diff	٠,٠	ear di
Division Departmental Unit	Major code	2015 2	2016 20	17 20	018 20	019 20	020 2	021 2	022 2	2023	2024	diff	%chg	diff	%chg	diff	%cł
	Major code G64A Nondeg B-Electrical Engr	0	0	0	1	0	0	0	0	0	0	0	n/a	0	n/a	a 0	
	oo ii t tonaag o olootii aa oo ii g				•								, &		, c		

Office of Planning & Analysis (OPA)

Page 30 of 36 09/26/2024

College Division Departmental Unit Major code 2015 2016 2017 2018 2019 2020 2021 2022 2023 2024 diff %chg diff %chg 40102 AT Education F16E AT Education Emphasis PK-12 4 6 5 2 2 3 3 1 7 6 1 14.13% 5 500.00	diff %cr 1 33. 3 100. 17 340. 3 1 100. 8 400. 1 2 33. -2 -14.
### 400102 Art Education	3 100. 17 340. 3 1 100. 8 400. 1 2 332 -14.
Montage Mont	17 340. 3 1 100. 8 400. 1 2 33. -2 -14.
400104 Art History	3 1 100. 8 400. 1 2 33. -2 -14.
### ### ##############################	1 100. 8 400. 1 2 33. -2 -14.
F231 PK-12 Music-Instrumental	8 400. 1 2 33. -2 -14.
F23K PK-12 Keyboard	1 2 33. -2 -14.
F23V PK-12 Music-Vocal 5 3 2 10 8 6 7 4 7 8 1 14.3% 4 100.0' G16D Elementary Music 29 21 17 20 21 14 11 15 10 12 2 20.0% -3 -20.0' G16E Choral Music 3 3 10 7 8 5 5 5 4 8 4 100.0' 3 3 60.0' G16E Instrumental Music 8 7 4 5 3 5 7 7 4 4 5 1 25.0% -2 28.6' G16G Music in Special Education 5 6 2 0 2 5 6 6 7 6 3 -3 -3 50.0% -4 57.1' G16H Voice 1 2 3 3 1 2 0 0 0 0 0 0 0 0 0 0 0 0 0 0 0 0 0 0	2 33. -2 -14.
G16D Elementary Music	-2 -14.
G16D Elementary Music	
G16F Instrumental Music 8	
G16G Music in Special Education	3 60.
G16G Music in Special Education	0 0.
G43D Nondeg A-Music Education 5 2 2 4 6 1 2 1 3 2 1 3 3 2 -1 -33.3% 1 100.0¹ G63D Nondeg B- Music Education 11 9 7 4 2 0 1 1 1 2 2 0 0.0% 1 100.0¹ 400202 Music History Theory & Comp F13G Music Composition 0 0 0 0 0 0 0 1 1 1 0 2 2 0 0.0% 1 100.0¹ G16A Music Theory-Composition 1 0 0 0 0 0 0 0 1 1 1 0 2 2 0 n/a 1 100.0¹ G16C Music History-Literature 1 0 0 0 0 0 0 0 0 0 0 0 0 0 0 n/a 0 n. G16C Music History-Literature 1 0 0 0 0 0 0 0 0 0 0 0 0 0 n/a 0 n. G16C Music Performance-Instrumental 4 3 1 2 2 4 5 2 3 6 3 100.0% 4 200.0¹ F32E Music Performance-Piano 1 0 0 0 1 1 1 0 1 0 1 0 -1 -1 0.00% 0 n. F32E Music Performance-Piano 1 0 0 0 1 1 1 0 1 0 1 0 -1 10.00% 0 n. F32E Music Performance-Jazz Studies 2 3 2 2 0 0 0 0 0 0 0 0 n/a 0 n. F32E Music Performance-Jazz Studies 2 3 2 2 0 0 0 0 0 0 0 n/a 0 n. G16B Music Performance-Jazz Studies 2 3 2 2 0 0 0 0 0 0 0 0 n/a 0 n. G16B Music Performance 2 2 3 4 0 0 1 1 1 5 1 1 2 1 100.0% 1 100.0° G16B Music Performance 2 2 3 4 0 0 1 1 1 3 0 1 1 n/a -2 -66.7° G16J Music-Instrumental Conducting 1 1 0 0 0 0 0 0 0 0 0 0 n/a 0 n. G16K Music-Piano Pedagogy 0 0 0 0 0 0 1 1 1 0 0 0 0 0 0 n/a 0 n. G16K Music-Piano Pedagogy 0 0 0 0 0 0 0 1 1 1 0 0 0 0 0 n/a 0 n. G16K Music-Piano Pedagogy 0 0 0 0 0 0 0 1 1 1 0 0 0 0 0 n/a 0 n. G16K Music-Opera Performance 5 2 1 0 0 0 0 0 0 0 0 1 1 n/a 1 n/a -2 -66.7° G16J Music-Chamber Music 0 2 0 0 0 0 0 0 1 1 1 0 0 0 0 0 n/a 0 n. G16K Music-Chamber Music 0 2 0 0 0 0 0 0 1 1 1 1 0 0 0 0 0 0 0 0	-2 -40.
G43D Nondeg A-Music Education 5 2 2 4 6 1 2 1 3 2 -1 -33.3% 1 100.0°	-2 -100.
Marie Gas Music Barbar Music Education 11 9 7 4 2 0 1 1 2 2 0 0.0% 1 100.00	1 100.
### 400202 Music History Theory & Comp	2
Comp F13G Music Composition 0 0 0 0 0 0 1 1 0 2 2 n/a 1 100.00	
G16A Music Theory-Composition	2
G16C Music History-Literature	0
## 400203 Music Performance F12B Music Performance-Instrumental 4 3 1 2 2 4 5 2 3 6 3 100.0% 4 200.0% F32A Music Performance-Voice 5 5 1 3 3 3 4 2 2 1 -1 -50.0% -1 -50.0% F32E Music Performance-Piano 1 0 0 0 1 1 1 0 0 0	0
F32A Music Performance-Voice 5 5 1 3 3 3 4 2 2 1 -1 -50.0% -1 -100.0% -1 -1 -100.0% -1 -100.0% -1 -100.0% -1 -100.0% -1 -1 -100.0%	2 50.
F32E Music Performance-Piano	-2 -66.
F32F Music Perfor-Piano Pedagogy	-1 -100.
F32I MP - Jazz & Contemporary Media 0 0 0 0 1 1 5 1 1 2 1 100.0% 1 100.00 F32Z Music Performance-Jazz Studies 2 3 2 2 0 0 0 0 0 0 0 0 0 n/a 0 n/a 0 n/a G16B Music Performance 2 3 4 0 0 1 1 3 0 1 1 n/a -2 -66.7′ G16J Music-Instrumental Conducting 1 1 0 0 0 0 0 0 0 0 0 0 0 0 n/a 0 n/a 0 n/a G16K Music-Piano Pedagogy 0 0 0 0 0 0 1 1 0 0 0 0 0 0 n/a 0 n/a 0 n/a G16L Music-Opera Performance 5 2 1 0 0 0 0 0 0 1 1 n/a 1 n/a 1 n/a 1 n/a G16N Music-Chamber Music 0 2 0 0 0 0 0 0 0 0 0 0 n/a 0 n/a 0 n/a G16R Music-Conducting 0 0 0 0 0 0 0 0 1 1 1 n/a 1 n/a 1 n/a 1 n/a G16R Music-Conducting 0 0 0 0 0 0 0 0 0 0 0 0 0 0 0 0 0 0 0	0
F32Z Music Performance-Jazz Studies 2 3 2 2 0 0 0 0 0 0 0 0 0 n/a 0 n/a 0 n/a G16B Music Performance 2 3 4 0 0 1 1 3 0 1 1 n/a -2 -66.7's G16J Music-Instrumental Conducting 1 1 0 0 0 0 0 0 0 0 0 0 0 n/a 0 n/a 0 n/a G16K Music-Piano Pedagogy 0 0 0 0 0 0 1 1 0 0 0 0 0 0 0 n/a 0 n/a 0 n/a G16L Music-Opera Performance 5 2 1 0 0 0 0 0 0 0 1 1 n/a 1 n/a 1 n/a 1 n/a G16N Music-Chamber Music 0 2 0 0 0 0 0 0 0 0 0 0 n/a 0 n/a 0 n/a G16R Music-Conducting 0 0 0 0 0 0 0 0 0 0 0 0 0 n/a 0 n/a 0 n/a 0 n/a G16R Music-Conducting 0 0 0 0 0 0 0 0 0 1 1 1 1 0 0 0.0% 0 0.0's G16R Music-Conducting 0 0 0 0 0 0 0 0 0 1 1 1 1 0 0 0.0% 0 0.0's G16R Music-Conducting 0 0 0 0 0 0 0 0 0 0 0 0 0 0 0 0 0 0 0	1 100.
G16B Music Performance 2 3 4 0 0 1 1 3 0 1 1 n/a -2 -66.7' G16J Music-Instrumental Conducting 1 1 0 0 0 0 0 0 0 0 0 0 0 n/a 0 n, G16K Music-Piano Pedagogy 0 0 0 0 0 0 1 1 0 0 0 0 0 n/a 0 n, G16L Music-Opera Performance 5 2 1 0 0 0 0 0 0 0 1 1 n/a 1 n, G16N Music-Chamber Music 0 2 0 0 0 0 0 0 0 0 0 n/a 0 n, G16R Music-Conducting 0 0 0 0 0 0 0 0 0 0 0 n/a 0 n, G16R Music-Conducting 0 0 0 0 0 0 0 0 0 0 0 0 0 n/a 0 n, G16R Music-Conducting 0 0 0 0 0 0 0 0 0 0 0 0 0 0 0 0 0 0 0	0
G16J Music-Instrumental Conducting 1 1 0 0 0 0 0 0 0 0 0 0 0 0 n/a	0 0.
G16K Music-Piano Pedagogy 0 0 0 0 0 1 1 0 0 0 0 0 0 n/a 0 n/a 0 n/a 0 n/a 1 n/	0 0.
G16L Music-Opera Performance 5 2 1 0 0 0 0 0 0 1 1 n/a	-1 -100.
G16N Music-Chamber Music 0 2 0 0 0 0 0 0 0 0 0 0 0 0 0 0 0 0 0	1
G16R Music-Conducting 0 0 0 0 0 0 0 1 1 1 1 0 0.0% 0 0.00 0 0.00 400299 Music Other F12R Music 3 4 4 1 2 1 1 2 3 6 3 100.0% 4 200.00 F12U Pre-Music 2 1 1 0 0 0 2 0 0 2 2 n/a 2 n/a G43B Nondeg A-Music 2 1 0 0 1 0 1 0 1 0 -1 -100.0% 0 n/a G63B Nondeg B-Music 5 4 2 2 6 0 0 0 1 0 -1 -100.0% 0 n/a	0
400299 Music Other F12R Music 3 4 4 1 2 1 1 2 3 6 3 100.0% 4 200.0% F12U Pre-Music 2 1 1 0 0 2 0 0 2 2 n/a 0 n/a 1 0<	
F12U Pre-Music 2 1 1 0 0 0 2 0 0 2 2 n/a 2	•
G43B Nondeg A-Music 2 1 0 0 1 0 1 0 -1 -100.0% 0 n/G63B Nondeg B-Music 5 4 2 2 6 0 0 0 1 0 -1 -100.0% 0 n/G63B Nondeg B-Music 5 4 2 2 6 0 0 0 1 0 -1 -100.0% 0 n/G63B Nondeg B-Music 5 4 2 2 6 0 0 0 1 0 -1 -100.0% 0 n/G63B Nondeg B-Music 5 4 2 2 6 0 0 0 0 1 0 -1 -100.0% 0 n/G63B Nondeg B-Music 5 4 2 2 6 0 0 0 0 1 0 -1 -100.0% 0 n/G63B Nondeg B-Music 5 4 2 2 6 0 0 0 0 1 0 -1 -100.0% 0 n/G63B Nondeg B-Music 5 4 2 2 6 0 0 0 0 1 0 -1 -100.0% 0 n/G63B Nondeg B-Music 5 4 2 2 6 0 0 0 0 1 0 -1 -100.0% 0 n/G63B Nondeg B-Music 5 4 2 2 6 0 0 0 0 1 0 -1 -100.0% 0 n/G63B Nondeg B-Music 5 4 2 2 6 0 0 0 0 1 0 -1 -100.0% 0 n/G63B Nondeg B-Music 5 4 2 2 6 0 0 0 0 1 0 -1 -100.0% 0 n/G63B Nondeg B-Music 5 4 2 2 6 0 0 0 0 1 0 -1 -100.0% 0 n/G63B Nondeg B-Music 5 4 2 2 6 0 0 0 0 1 0 -1 -100.0% 0 n/G63B Nondeg B-Music 5 4 2 2 6 0 0 0 0 1 0 -1 -100.0% 0 n/G63B Nondeg B-Music 5 0 0 0 0 0 1 0 -1 -100.0% 0 n/G63B Nondeg B-Music 5 0 0 0 0 0 0 0 0 0 0 0 0 0 0 0 0 0 0	5 500.
G63B Nondeg B-Music 5 4 2 2 6 0 0 0 1 0 -1 -100.0% 0 n/	2
	0
	0
400301 Performing Arts F30F Performing Arts-Theatre 1 0 0 0 0 0 0 0 0 0 0 n/a 0 n/a 0 n/a 0 10 10 10 10 10 10 10 10 10 10 10 10 1	0
F30J Performing Arts BFA 19 18 16 5 10 16 14 8 19 17 -2 -10.5% 9 112.5'	1 6.
F30K Pre-Music Theatre 0 0 1 0 0 1 0 0 0 0 n/a 0 n/a	-1 -100.
F30L Performing Arts BA 15 6 16 12 9 6 4 8 6 14 8 133.3% 6 75.0 ^t	8 133.
F30Q Pre-Dance 1 0 3 1 0 0 0 0 0 0 n/a 0 n	0
400401 Digital Arts F50A Media Arts 0 0 0 13 43 78 54 62 77 103 26 33.8% 41 66.19	25 32.
400501 Fine Arts Multi Disciplinary G23D Arts Leadership & Management 0 0 0 0 10 13 5 8 8 0 0.0% 3 60.0%	-2 -20.
409901 Fine Arts Other F99A Nondeg FA Prior UG Degree 1 2 0 0 0 0 1 2 0 0 0 n/a -2 -100.06	0
G63L Nondeg B-Arts Ldrshp & Mgmt 0 0 0 0 0 1 2 1 4 3 300.0% 2 100.0 ⁴	4
50 Health 500101 Communication Sci &	
Professions Disorders G11K Communicatin Sci and Disorders 2 4 3 3 4 4 7 3 -4 -57.1% -1 -25.0%	0 0.
G21K Communicatn Sci and Disorders 36 31 34 43 47 26 38 37 34 27 -7 -20.6% -10 -27.0 ⁶	1 3.







o. major code ricadeount at ouillin	er Census by College Division & Depart	tinental o	Year of Summer (0011040		2-year	A111	3-year diff	5-yea
ivision Departmental Unit	Major code	2015 2016 2	017 2018 2019 2020	2021 2022	2023 2024	diff %	cha c	diff %chg	diff
								,,,,,,	•



