



2003-2004 · Volume 9

E d i t o r s Jan Petersen Emily Christinat

WSU Administration

University President
Vice President for Student Affairs
Assistant Vice President for Student Affairs

Dr. Donald L. Beggs Dr. Ronald R. Kopita Ms. Deltha Q. Colvin

From the Director

I am proud to present volume 9 of the Journal of Research Reports. The articles featured in this journal represent the work of the Program participants from the 2003-2004-grant year, the first year in a newly funded four-year cycle. As one reads through these articles, it is clear that the breadth of research interests is as diverse as the students that we serve and the quality is outstanding as well. My staff and I could not be more pleased with the

Table of Contents

WSU Administration

Letter from LaWanda Holt-Fields, Director

WSU McNair Scholars Program

Research Papers

Moniqueka Adams

Youth Empowerment Project: Reducing the Risks of HIV/AIDS Among African American Adolescents

Elischewah Basting

Comparing Functional Fitness of Older Adult Drivers and Non-Drivers

David Diaz

Poverty in Education

Ingrid Mendoza

Two Archaeological Sites in Kaw Reservoir, Kansas

Brandi Newry

African American High School Student Performance in Public High School: The Factors That Are Key in Impacting African American Student Success

Mani Souriya

A Study Investigating the Relationship Among Stressors, Academic Achievement, and Thinking Styles of Both Traditional and Non-Traditional College Students

Research Summaries

Martecia Belk

African Americans and the Need for Greater Prevalence in the Newsroom

Norma Campos

Automated Aerial Refueling (AAR)

Dorine Douglas-Bey

Islam in North America: A Study of the Moorish Science Temple of America and the Nation of Islam

Stephanie Kirsch

The Ways in Which Internet 2 Can Enhance Under Study of the 842 Amel (p 10/A 7 m (Stephanie) - 398/of 81. (of h V 1/4 c

From the Research Assistant

IT has been my pleasure to serve the Wichita State University McNair Scholars Program for the summer of 2004. I give great thanks to the McNair Staff: LaWanda, Shukura, Sheri, Emily and Peter—you bring joy, laughter, support and you keep me coming back to McNair year after year. The McNair staff represents leadership and teamwork at its' finest: To the Research Mentors, I also say thank you. Despite incredibly demanding schedules, you have taken time to mentor, teach and to care. Your contribution is invaluable to the McNair Program.

Finally, to the McNair Scholars I leave these messages: Within each of you lay wonderful treasures: Treasures of experiences, ideas, interests and concerns critical to society. Each of you has a story to tell and a contribution to make. As you move forward in your journey in higher education and in life, remember to

```
Abstract
condition in the
#
x=8t×1200 titolor
Youth Empowerment Project: Reducing the Risks
of HIV/AIDS Among African American Adolescents
538
t(v)(tb)4s(000s)-400-2000s(4s)+200
(#
b
  (FO(i) - 2(i) - 10(i)
```

4760-224(160a

'n

HIV/AIDS prevention is the focus for this study. The next section describes the methods that were used to gather the needed information for this study.

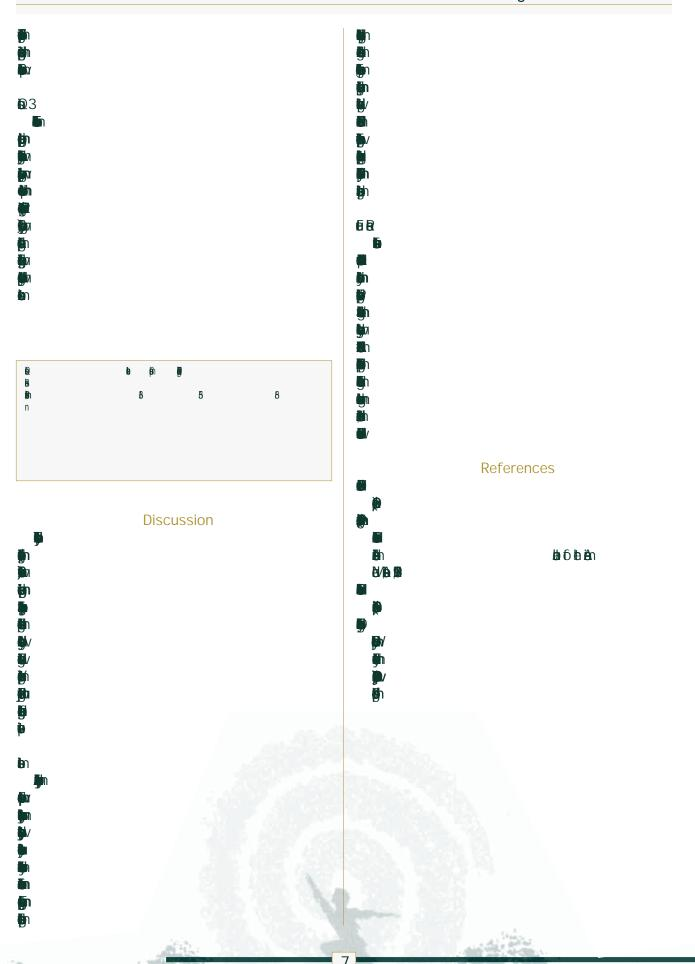
Method

6

The participants were 157 African American adolescents between the ages of 12-17 who were recruited from schools, local churches, and the Wichita community (pop. 429,000). Fifty-five percent were female and 45% were males.

8

This study was approved by the Institutional Review Board at Wichita State University. The participants and their parents or legal guardian completed a consent form and were informed that they could withdraw from the study at any time. Participants were required to have a social security card at the time of enrollment in order to receive a stipend for participating in the study. The Youth Empowerment Project Training session was held on a Saturday. At the beginning of the day, participants completed a pretest survey. Youth participants were randomly assigned to either a 5-hour HIV/AIDS and substance abuse prevention group (the intervention group) or a health education group (comparison). Immediately following the intervention participants completed a posttest



N9 P

BAR

quality of life are critical to the older adult adultsÕindependence is the ability to drive. This sturdsyng home care is delayed and shortened. In using the Health and Lifestyle Review (HLR) assessment battery. Eighty-five older adults (meanroagnam like \$55 Alive,\$\tilde{O}\$) offered by the AARP, Given the differences found across groups, to maintain independent living activities are discussettude of issues are available but are costly.

far more globally influenced than previous independence is the capability of driving an driving, needs consideration.

Since driving is an important aspect in the li<mark>vefsurectional performance in older adults.</mark>

On the other hand, driving keeps older adults SINCE the aging population continues to grow ating dependent and allows them to maintain the muchtremendous rate, maintaining independence and needed social contacts that they would not be able to form or maintain otherwise. This independence has a population. One of the most critical activities of positive economical impact because the need for examines the functional fitness, physical fitness and dition, it relieves the burden for all caregivers. mental health of older adult drivers and non-driversDriving habits of older adults may benefit from the use of guidelines, restrictions and adaptations. A of 84.89 yrs) from an independent living retire memby ides guidelines to older adults in order to help community in the Mid-West volunteered to take them hone their skills, avoid accidents and traffic assessment. Results indicate that drivers have highertions. Older adult drivers often limit themselves grip strength, higher level of Activities of Daily Litinglaytime and light traffic driving (Hennessy, 1995), (ADL), and lower fear of falling than non-drivers, thus reducing the number of mishaps. Some suggest that automobiles could be adapted to accommodate implications for interventions such as fitness programs adults. However, automobile adaptations for a

> Examples of adaptations are a steering knob, joystick, and foot and headrest controls (Warmink, 2002).

The specific physical and mental aspects of older Present day older adults are very active, mobiled wind drivers continues to be researched. Most studies relate to the wider field of older adult mobility. generations. In the year 2000, people 65 years and ording to Chandler (1996), mobility is greatly older made up 12.4 percent of the United Statesaforected by physical functions. In a study of exercise America population (U.S. Census Bureau, 2004). and injury prevention in older people, Skelton and the next 50 years, this number is estimated to iBeyeas (2003) concluded that muscle function and to more than 20 percent, with 5 percent older thaness are essential to an independent life. The 2002 age 85. In order to remain active in our society, study by McGrea-McDermott et al., which looked at mobility is an essential factor. Part of mobility atower extremity performance associated with daily life physical activity, found that reduced physical activity automobile. The number of older drivers is predideed may contribute to subsequent disability. A to increase to 39 percent of the driving population study reports that functional abilities at old 2050 (National Safety Council, 2004). Additional age are closely associated with physical activity, it is believed that these older adults will also dripestpone severe chronic diseases and death, and more miles. Based on these results, it is evident phantote independent living (Schroll, 2003). Further our older adult population, and in particular theirstudy by Resnick (2001) states that exercise and any other form of physical activity is a benefit to

older adults, they have a strong desire to hold odnfortunately, only 10-30% of older adults reported this ability for as long as possible. For many, it isparts in it is parts in regular exercise, while 50% reported their only means of transportation. Statistics showing no intention to even begin a regular exercise that crash rates dramatically increase for driversprageram (Clark, 1999, Dishman, 1994). One out of 65 years and older (Department of Transportationive people in the United States is older than 65 and a 2000). It is evident that this poses a health risksand ficant number over 85 have chronic illnesses and an enormous cost to both older adults and societynctional impairments. It is evident that older adults



Grip Strength

The grip strength assessment measured the participant is grip pressure using a dynamometer. Three tests were conducted on each hand and the grip strength was recorded in kilograms.

Activities of Daily Living (ADL)

The assessments for ADL consisted of a questionnaire about the ability to independently perform regular daily activities related to personal care. The questions assessed any required assistance for bathing, dressing, using the toilet, getting out of bed, bladder and bowel incontinence and eating.

Instrumental Activities of Daily Living (I (of)-24 (Daily)-24 of The aIDL cssessment mals ponsisted

focus on strength and balance. These two abilities are related to the parameters grip strength and fear of falling that show the biggest variation between drivers and non-drivers. However, this does not implicate that other factors can be neglected. It is a statistical fact that mental capabilities decline with age. Therefore, keeping the older adults mentally active is crucial. One way of achieving this is to create programs that support a social lifestyle and contacts, for example by organizing social intellectual events. Although not a direct requirement for remaining mobile, cardiovascular training would also be beneficial for maintaining an independent active life. This is confirmed by Schroll (2003) who found that physical activity definitely influences health and quality of life over the life course, showing reduced mortality and lower incidences of myocardial infraction and hip fractions.

Programs to pr is coi114 (and)]TJ T*is is crucial. Td [(programs)-24.0001 24 (a)-24 (dir)1onuences

The parameters up and go, total performance, IADL and MMSE show no significant differences across the group. Overall fitness does not appear to be a strong requirement for driving automobiles. The same holds for mental health, as long as people satisfy the minimum cognitive mental capabilities. Further, all participants in this study maintain a high standard of living and reside in a retirement community where multitudes of services are available. Thus, they do not have the need to perform various activities themselves such as cooking, cleaning, grocery shopping etc.

Based on the results one may conclude that fitness programs for keeping elderly people driving should

References

AARP: (http://www.aarp.org/drive/) É(6/27/04) Byszewski, A. M., Graham, I. D., Amos, S., Man-Son-Hing, M., Dalziel, W. B., Marshall, S., Hunt, L., Bush, C. & Guzman, D. (2003). A Continuing Medical Education Initiative for Canadian Primary Care Physicians: The Driving and Dementia Toolkit: A Pre- and Post evaluation of Knowledge, Confidence Gained, and Satisfaction Journal of the American Geriatrics Sanciertyan Geriatrics (\$60.0)et2/47-255. (10), 1484-1489.

between strength and mobility in frail older /2000oldpop.pdf (6/27/04) persons: A review of the liteopotaseof Geriat Resnick, B. (2001). Testing a model of exercise Rehabilitation20-37.

Clark, J. (1999). Physical Activity and Its Correlates(2), 83-92. 541-48.

exercis Southern Medica 8 Jour 79 1-582.

Guralnik, J. M., Ferrucci, L., Pieper, C. F., Leveille, 13 (1), 77-85.

S. G., Markides, K. S., Ostir, G. V., Studenski,U.S. Census Bureau: S., Berkman, L.F., and Wallace, R. B., (2000) Lower extremity Function and Subsequent Disability: Consistency Across Studies, Predict(16/e27/04)

Models, and Value of Gait Speed Alone CompareDepartment of Transportation (2000). Traffic Journal of Gerob to No (A): M221-M231.

Hebert, L. E.; Scherr, P. A., Bienias, J. L.; Benhettalcour, V. G., Masaki, K. H. & Blanchette, P. L. 1119-1122.

Hennessy, D. E. (1995). Vision testing of renewand, C. C. & Carr, D. B. (2004). Older Driver for impairment is inadeq Reastearch and

The Beverly Foundation & AAA Foundation for Traffic Safety Kostyniuk, L. & Shope, J. T. (2003). Driving and alternatives: Older Drivers in Midbiganal of

Safety Research, 34, 407-414.

Kumar, S. & Pickering, B. (2001). 'Fitness to drive' in New Zealand: psychiatric aspects and the clinician's rol\(\text{a}\)ustralasian Psychiatry, 9 (1), 51-54.

McDermott, M. M., Greenland, P., Ferrucci, L., Criqui, M. H., Liu, K., Sharma, L., Chan, C., Celic, L., Priyanath, A. & Guralnik, J. M. (2002). Lower Extremity Performance Is Associated with Daily Life Physical Activity in Individuals with and without Peripheral Arterial Diseasal of the

Nation Transportation Library: http://www-Chandler, J. (1996). Understanding the relationship.nhtsa.dot.gov/pdf/nrd30/NCSA/TSF2000

behavior in older ad Retsearch in Nursing & Health

Among Urban Primary Care Patients Aged 55chroll, M. (2003). Physical activity in an ageing Older. Journal of Gerontology: S5412 (19ciences population Scandinavian Journal of Medicine & Scien Sport\$3 (1), 63-69. Skelton, D. A. & Beyer, N. Dishman, R. (1994). Motivating older adults to (2003). Exercise and injury prevention in older peopleScandinavian Journal of Medicine, & Science i

http://factfinder.census.gov/servlet/QTTable?_bm= y&-geo_id=01000 US&gr_name=DEC_2000_SFÉ

With the Short Physical Performance BatterySafety Facts 2000, Older Population. DOT HS 809-328

D. A., Evans, D. A. (2003). Alzheimer Disease in (2002). Self-Reported Driving, Cognitive Status, the US Populati**Anchives** of Neurology, 60 (8) and Physician Awareness of Cognitive Impairment. Journal of the American Germatrics1265e1267.

applicants: Crashes predicted when compensstifutly: A Report from the Older Drivers Project. Journal of the American Getal (1) \$ 1500 if the.

Development Section, California Department/Vafr/Modicy-H/elfhi(2002). The assessment of Fitness to Kerschner, H. (2002). STPs: Concepts for Practibeve in the EldeGerontechnology, 1(4):299-303

A

FOR the past two years I have been a tutor in a high poverty urban elementary school. Being a student in education and observing student behavior has brought to mind many questions about poverty and its effect on education. This study considers the following questions: (a) What is a working definition of poverty? (b) What do teachers know about poverty? (c) What kinds of influences do teachers feel poverty may have on students? Information from a focused literature review was used to design a pilot survey. The survey asked questions about the teacherÕs school setting, number of years teaching, experience teaching students in poverty, personal definition of poverty, institutional definitions of poverty, training

such limitations as having less than a high school education, having a high percentage of single female heads of household, having high rates of unemployment, and receiving low wages when employed (Casebolt & Morris, 2002). This study also sites that the unemployment rate for women is significantly higher than for men; and, when women do find employment, the wages they earn are significantly lower than that of men. These inequities for women create a huge trap for poor families. In fact, the 2000 census revealed that half of all poor families were headed by single women (U.S Census Bureau).

Ambert (1998) found that in 1976, a single parent only needed to work 41 hours per week at minimum wage to be at or above the poverty line. Now they need to work 73 hours a week to make the same status. This is alarming when you consider that mid level jobs are diminishing and many people are left fighting for low wage paying jobs because they simply cannot compete for higher wage paying work because they lack the education (Ambert 1998).

Another cause of poverty may emanate from perpetual generations of poor schooling. Kozol (1991) described school districts in Chicago where thousands of students came to school each day to find a classroom with no teacher in it. In one school district, teachers found relief in the fact that about half of each freshman class drops out of school by their junior year. This is seen as a relief because if all these students stayed in school there would be no way of providing a teacher for them. Some of these school districts were so ineffective that most of the teachers did not care about the students because they believed that none of the students would make it anyway. These schools had funding problems that were so severe that they could not even provide enough teachers to teach all their students, which caused a huge problem for the future because the students, even if they did graduate, received a substandard education. Furthermore, many teachers had minimal hope in the future of their students, which caused the teachers, even when they were present, to not be motivated to teach.

The review of the literature has indicated that money is not the answer to the problems of poverty but that it is a foundational part of educating a child. When school districts lack money, staff, supplies, books, and positive attitudes it creates a factory that produces uneducated children with no hopes or dreams and the poverty cycle continues.

Cultural Aspects of Poverty

The term culture refers to the parts of a person's environment that are created by people and are not

naturally occurring. Culture is the ideas, patterns of interaction, behavior patterns, beliefs, arts, institutions, and the way people adjust to the world around them. Each person is shaped by the culture and environment in which they grow up (Cushner, McClelland &Safford, 2003, 36).

Many scholars agree that growing up in poverty, whether urban or rural poverty, can have a negative effect on a child's future (Ambert, 1998; Duncan, 1999 & Kozol, 1991). This makes sense if one considers the types of environments that can exist in poverty situations. For example, in the rural counties of the coal fields of Appalachia and plantations in the Mississippi Delta one may find severe separation where the poor and the rich are separated by crooked politics and racial segregation (Duncan, 1999). In these types of environments the rich often had complete control over the poor, leaving them no way out of poverty. In urban areas such as East St. Louis, Kozol (1991) discovered holes of poverty, including environments where sewage frequently backed up in schools, the soil was filled with lead, the air was filled with chemicals, crime was rampant, jobs were scarce, and children had one of the highest rates of asthma in the country. These are examples of some of the worst situations to which a person from poverty might be exposed. Through my experience in public education, I have witnessed that some of these extremes do exist, even in places where one might not expect to find them.

A poverty area is considered an area where one out of every five houses in a neighborhood is poor (Ambert, 1998). Growing up in an impoverished neighborhood places a child in a situation where he or she may not have access to good social resources. Social resources are support from the community in areas such as positive role models, employment opportunities, positive or neutral contact with police, and supervision of city youth (Ambert). Another social resource that Ambert points out is Social Capital. Social Capital is the degree to which the parents in a community band together to supervise the children in a neighborhood. When social resources are meek or not present, a neighborhood loses social control. Ambert has associated a loss of social control with higher rates of aggression, trash in vacant lots, vandalized property, stripped cars in the streets, groups of teens congregating on street corners, unhealthy friend associations, lower achievement in school, prostitution, high degrees of criminality, and public drug use.

Eamon (2001) points out that neighborhoods flooded by gangs, violence, crime, concentrations of

poor families, living in high crime low quality areas, going to schools filled with deviant peers, stressful life experiences, and pro aggressive behaviors are destructive to youth because these things actively pull a child into antisocial deviant behavior².

Other characteristics that are common to the culture of poverty include the attitude that society owes one something, refusal of charity (pride), constant background noise in the home, punishment being about forgiveness and not teaching change, and a lack of organization in the home (Payne, 1998 68-69).

In addition to what has already been discussed, the following are some statistics that Ruby Payne has found to be associated with poverty. These statistics showed additional problems children from poverty may face. 1.) No matter what the race, a child from poverty is more likely to suffer developmental delay and damage, drop out of high school, and give birth as a teenager. 2.) Children who are in poverty are more likely to live in a one-parent household.

- 3.) Poor children from the inner city are seven times more likely to experience child abuse and neglect.
- 4.) Poverty is caused by several factors: parental employment, family structure, and parental education. 5.) Children from poverty do not develop the necessary vocabulary that is used in public school and on various achievement tests.

Hart and Risley (2003) supported Payne's statement on vocabulary development with their study on language in the home, which showed that a lack of language development is predominant in poor families. The study further showed that the lack of language development had a negative effect on the students test scores six to seven years later. Ruby Payne (1998) observed that, in addition to lacking vocabulary, children from poverty learn how to communicate in a highly verbal and gestural manner and as a result they lack knowledge of sentence structure and syntax, which inhibits their ability to communicate in writing.



Questions Asked

numbers were highly variable with a mode of 4 and total number of years teaching ranging from 1 year teaching to 37 years teaching. The participants were then asked to describe the type of school in which they taught. Most of our subjects (61%) taught in an elementary school. There were 14% who taught preschool, 48% who taught middle school, 11% who taught high school, 4% who taught at a magnet school, 11% who taught English as a Second Language (ESL), and 1 % who taught special education. These numbers do not add up to 100% because several teachers taught in more than one setting simultaneously or have taught in different settings throughout their years as a teacher. For example, one of our participants was a music teacher who taught elementary, middle school, and high school at the same time. Next we asked for the highest degree completed and found that 65% of the subjects obtained Bachelors degree and that 30% obtained

Masters degrees. Then the participants were asked to list any special endorsements. Various endorsements were listed such as some examples include: special education, ESL, early childhood, music therapy and reading specialist. On various questions throughout the survey the participants were asked to give a personal definition of poverty, provide an institutional definition of poverty, provide the source of knowledge of how they knew which of their students received special services for low income students, and describe any special adjustments they made for students from poverty.

The responses to the next twenty questions were rated using a Likert scale, which ranged from one to ten. One was strongly disagree and ten was strongly agree. The participants were asked to select a number to indicate their level of agreement with the twenty statements that were presented to them. Table 1 shows a summary of the results of the questions asked.

1	I have a lot of experience to students in p	eaching		7	8		10	3			1	1	Know servi			to	6		7	7		3			
2	I a	i	n	c 677 o	m	е	S	07	0	1	Т	С		1	9		0	0	1	Т	С		1	9	

Questions Asked

Discussion

In examining the written responses, it appears that teachers in general defined poverty as some form of lack of financial resources. Several teachers also expressed that they felt poverty was defined as a lack of resources rather than simply lacking finances. While they did show an understanding of deficits in non-financial resources they did not specifically site what those resources are. This information and the review of literature suggest teachers have a marginal understanding of the subject of poverty. The survey revealed that while many teachers had a lot of experience teaching students from poverty, many of them had little personal knowledge of poverty, lacked training in poverty, and were not comfortable with their level of knowledge of poverty when they started teaching. In addition, teachers expressed a desire to have more knowledge on poverty but according to the results, we found that most teachers must seek this knowledge on their own time because it was often not provided through teacher education or the school districts.

The results showed that teachers in general understand that there are differences between students who are from poverty and students who are not. The survey indicated that most teachers believed parent involvement is different for students from poverty and that students from poverty are less likely to graduate. When reviewing the written responses, one can conclude that many teachers were making adjustments for these differences by providing extra materials and allowing students extra time in class for class work.

It must be noted as a positive point that teachers showed a desire to learn more about the areas in which they lack knowledge and were attempting to make adjustments in their instruction that would help meet the different needs of their students. Teacher responses suggested that they believe they are under prepared and under trained when accommodating for the diverse needs that students from poverty may bring to the classroom. I felt that the study showed a need for further research in the area of poverty and how it affects education. It is my hope to eventually see units on poverty implemented into teacher education programs.

References

Ambert, A. 1998. The Web of Poverty: Psychosocial Perspectives.

New York: The Hawthorne Press. ISBN
0789002329. Chapters referenced:
Bukatko D., Daehler, M. W. 2004. Child Development A
Thematic Approach. 5th Ed. Boston: Houghton Mifflin.
ISBN 061833338X.

Casebolt, A. Morris, P. M. 2002. Making Ends Meet: Private Food3338X.

Two Archaeological Sites in Kaw Reservoir, Kansas

Ingrid Mendoza, McNair Scholar David T. Hughes, PhD, Research Mentor

Abstract

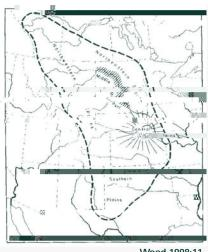
THE two archaeological sites that are the subject of this research are located at the Kaw Reservoir, Cowley County, Kansas. These sites were surveyed and excavated by Wichita State University for the U.S. Army Corps of Engineers in 1980 and again during two summer field schools in 1995 and 1996. Information regarding these two sites is very minimal as reports were not completed, and field notes were of minimal use. Kansas archaeology also has its problems in that sites are minimal and the collections at libraries regarding Kansas archaeology are rare. The purpose of this research is to properly place these two sites into their cultural context and time sequence by analyzing the lithics and ceramic materials. By doing this I have discovered that the sites were both occupied over a series of time producing layers of cultural material dating back to the Archaic and up to the Middle Ceramic time period.

Two Archaeological Sites in Kaw Reservoir, Kansas

Two archaeological sites, 14CO556 & 14CO557, at Kaw Reservoir, Cowley County, Kansas, were surveyed in 1980 by Wichita State University. A report was filed in 1982 after the first survey and shovel testing was completed requesting that these two sites, 14CO556 and 14CO557, have further excavation done to determine whether they should be placed on the National Register of Historic Places or on the Register of Historic Kansas Places for further preservation and study. Wichita State University conducted two field schools during the summers of 1995 and 1996 and collected several artifacts from each site. It is unfortunate that afterwards reports were not filed, soil samples not were floated and the field notes did not provide enough information regarding the historical background to these sites. It is the purpose of this research to do analysis on certain artifacts, such as points and pottery, in order to find a cultural context and a time sequence.

The two archaeological sites 14CO556 and 14CO557 are located in the region called the Great Plains. The Great Plains covers an area of approximately 2 million square kilometers; it stretches 2,300 km north from the Rio Grande to the Saskatchewan River and has a breadth of

approximately 900 km east and west. Its diverse terrain includes such features as flatlands, table lands. dune sands, deep V-shaped gullies, terraced stream valleys and isolated mountain passes (Wedel & Frison 2001:44).



Wood 1998:11

As there is minimal information regarding these two archaeological sites, I have included a summary of Rohn's report from 1982 that provides background information on these sites. Below the map indicates the approximate vicinity of the sites at the Kaw Reservoir.



U.S. Geological Survey Cowley County Map 1981

Site Descriptions per Rohn's report of 1982:

14CO556 is located near Grouse Creek and is separated from 14CO557 by a spring and brook. The boundaries of the site were tested in a semi-gridded set of 12 shovel tests and two test squares, A and B. The site covers an area of approximately 50 meters by 30 meters (Rohn 1982:88). 14CO557 lies above the east bank of

temper and depth at which each sherd was discovered are included in this table.

Out of the eleven specimens used, six were sand-tempered only; four were sand and crushed shell, and one was crushed bone. Six out of the eleven were smoothed cord-roughened; three were cord-roughened; only and one was undiagnostic. In Rohn's report of 1982, he suggested two types of pottery: Riley Cord-Roughened (a Smokey Hill ware) and the other from the Bluff Creek Complex of Harper and southwestern Sumner Counties in Kansas.

The Riley Cord-Roughened pottery can be described as temper being of sand, some mixed with clay and crushed shell. The colors range from slate gray to black, but others are light brown or tan. The surface is usually gray but many have an orange-brown appearance due to the reaction of the clay with the heat. The surface is usually cord-roughened; thickness of pottery ranges from 3.5-15.0mm (Wedel 1959:183).

The Bluff Creek Complex pottery has a variety of tempers the most abundant being sand and the surface being cord-roughened (Rohn 1984:91). Rohn believes that the pottery from 14CO556 is related to both complexes representing a Middle Ceramic component.

Analysis for 14CO557 was done exactly the same at 14CO556. The results are as follows:

What we can tell from this analysis is that this site 14CO557 had multiple occupations beginning from the Late Archaic times up until the Late Woodland times. At this point it is unknown whether this site was continually occupied or seasonally occupied. The earliest points are the Table Rock dating from the Late Archaic, 4000 B.P. We then see a mixture of Woodland type points from very small in size to large. They are the Reed, Scallorn and the Snyders points dating from approximately 1300 – 500 B.P.

As noted before in 14CO556, other lithics such as uniface and biface scrapers are not diagnostic due to the similarities across time and in the Great Plains.

Nineteen specimens were used for this analysis. Temper types ranged from sand only to a mixture of crushed bone and crushed shell. Three sherds were tempered with sand and crushed shell and were Cordmarked. Three sherds were tempered with sand and bone and were also Cordmarked except for one, which was indeterminate. Two were tempered with crushed shell and crushed bone and were Cordmarked. Six sherds were sand tempered and Cordmarked; one was indeterminate. Three pottery rims and three sherds were bone-tempered and were plain, no decoration on the surface. All the pottery sherds, except for the plain ware and bone-tempered,

Artifact	Туре	Width	Length	Thickness	Neck Width	Depth	Heat Treated
14CO557/0005	Scallorn	17.16mm	27.20mm	3.69	12.05mm	16cm	No
14CO557/0029	Fresno -Flat Base	16.99mm	26.31mm	3.39mm	Omm	48cm	Yes
14CO557/097	Table Rock Point	17.30mm	30.37mm	5.90mm	10.65mm	94cm Feature 6	Yes
14CO557/0121	Cf. Fresno	12.64mm	19.32mm	2.81mm	Omm	15cm	Yes
14CO557/0122	Scallorn	19.00mm	33.30mm	3.18mm	6.79mm	15cm Square A	Yes
14CO556/557	Reed Side Notched	12.0.161 O Td (06°	ld)]FJ/T1 <u>0</u> 61.719fmmmYes274	\$71.31.6499.2m6(@9)1fb.	tan∂n 0003 Taae&20.743 -1.10557/00	29 e526 (e)Fe2snio(6)]FJ	12.173 O T6d7 (Pri) @an(@a)¶Fd(

Artifact	Туре	Width	Length	Thickness	Depth Discovered	Heat Treated
4CO557/00162	Uniface Scraper	20.36mm	33.57mm	4.25mm	20cm	Yes
14CO557/00263	Scraper	33.20mm	51.28mm	10.31mm	0-10cm	N/A
14CO557/0321	Uniface Scraper	27.69mm	42.69mm	6.71mm	40-50cm	Yes
14CO557/0372	Uniface Scraper	24.30mm	39.91mm	8.99mm	50cm	Yes
14CO557/0202	Scraper	23.82mm	51.85mm	8.32mm	90-100cm	Yes
14CO557/0279	Biface Knife	33.00mm	72.49mm	10.85mm	18cm	Yes
14CO557/0389	Ovate Retouched Flake Scraper	42.60mm	48.98mm	6.50mm	Surface find	Yes

are typical of the Middle and Late Woodland type of ceramics. The plain- and bone-tempered rims and sherds, however, are considered to be from a Late Woodland and Middle Ceramic time period.

In Rohn's report he states that the Cordmarked and the smooth-surfaced pottery point to a Woodland occupation, and that only one sherd resembled that from the Smokey Hill and Bluff Creek Complex. These two complexes were described with the ceramics from 14CO556.

The two sites at Kaw Reservoir, Kansas I believe could be one site as mentioned previously by Rohn, separated in time by a small stream. It is also presumed that this area was a camp site due to the lack of features present that represent it as a year-round occupation, such as post molds for a home. The presence of a mano and metate at Perino, Gregory

1989 Guide to the Identification of Certain American Indian Projectile Points. Special Bulletin No. 3. Oklahoma Anthropological Society. The University of Oklahoma Printing Services: Norman

1989 Guide to the Identification of Certain American Indian Projectile Points. Special Bulletin No. 4. Oklahoma Anthropological Society. The University of Oklahoma Printing Services: Norman

Rohn, Arthur H., Beverly M. Larson and Mark S. Davis 1984 A Survey and Assesment of the Cultural Resources at Kaw Lake, Northern Section (Kansas). Archaeology Laboratory: Wichita State University Sturtevant, William C., ed 2001 Handbook of North American Indians. Vol. 13:Part 1. Smithsonian Institution:Washington.

Wedel, Waldo R.

1959 An Introduction to Kansas Archaeology.
Smithsonian Institution Bureau Of American
Ethnology Bulletin 174. United States
Government Printing Office: Washington.

Wedel, Waldo R. and George C. Frison

2001 Environment and subsistence In Handbook of North American Indians. Vol. 13 Part 2:44-60. Smithsonian Institution: Washington

Wood, W. Raymond, ed.

1998 Archaeology of the Great Plains. University Press of Kansas: Lawrence.



THIS study explored factors that influence African American high school student success, engagement, and disengagement in classroom and school activities. African American high school studentsÕ perceptions of these factors were analyzed. This study was conducted in a Midwest metropolitan school with 14 African American high school students in grade levels 9th to 12th. The findings suggest that the participants share common concerns that include, but are not limited to, African American cultural appreciation within the school, the important components of engaging classroom instruction, and parental participation.

African American High School Student
Performance in Public High School:
The Factors That Are Key in Impacting African
American Student Success

Research has shown the most significant time for
African American students to become motivated to
achieve in school is during the transition of
adolescence, which typically occurs during the years of
high school. At this stage, students make choices that
directly impact their future education and career
plans (Grant, 2001); therefore, high school has
proven to be a very critical period of development,
especially for African American students (Thompson,
2002). Thompson reports that high school is
problematic for adolescents for two reasons: High
school may be biased towards the specific needs of
college-bound students; and b) high school gh b(mochool,)-24 (the)ssueponents of biased eer



that disengagement can result from the student devaluing academic success or discounting the validity of academic outcomes. Ogbu (2003) completed an indepth study of African American student disengagement in an affluent suburb of Ohio. OgbuÕs findings revealed the amount of time and effort African American students invested in their academic pursuits was neither adequate nor impressive. OgbuÕs survey asked African American students to explain their disengagement. The following explanations were offered:





Table 1 Frequency of Age Among Participants

Gender

	Male	Female	Total		
Age					
14		1	1		
15	1	1	2		
16	2	3	5		
17	4		4		
18	2		2		
Total	9	5	14		

Note.µ=16.2 years of age.

Table 2 Frequency of Class Status Among Participants

Gender

	Male	Female	Total	
Age				
Freshman	1	2	3	
Sophomore	2	2	4	
Junior	3	1	4	
Senior	3		3	
Total	9	5	14	

Table 3 Frequency of Grade Point (GPA) Among Participants

Gender

	Male	Female	Total
GPA			
Lower than 1.0			
1.0-1.9	1	3	4
2.0-2.9	7	1	8
3.0-3.9	1	1	2
4			
Total	9	5	14
Note. =2.44			

Thompson, 2002). The students were asked to report their GPA, the types of grades they generally receive, the types of grades they would like to receive, and to indicate their parentsÕ educational background. In addition, the students were offered a copy of the topics to be discussed and the questions to be presented (Appendix C). During the third focus group discussion, students reviewed three bar graphs

young men see the leaders who were not academically successful but made fast money through a high risk lifestyle. One male student gave an example; $\hat{\mathbf{O}}f$ you saw other people out in the world that didn $\hat{\mathbf{O}}$ go to school and were getting paid, you think to yourself, $\hat{\mathbf{O}}f$ hey $\hat{\mathbf{O}}f$ e getting paid . . . so I co4 (edlot)-24 (a(edlot)cW n q /Gtlot)cW ng.y y Gtlot

college student. In addition, the students expressed that intervention programs within the school were great tools to inspire African American students to go to college.

The students were shown reading, writing, and math assessment scores indicated by a bar graph that compared African American high school student achievement with other ethnic groups in their school district. The assessment scores were used as a tool to gain their perspective on their academic achievement. A majority of the participants expressed that viewing the test scores made them feel @bad. OThe students said they frequently heard their test scores were low compared to their ethnic counterparts; however, they have never seen them compared on paper. Two students stated they did not feel bad and indicated that the scores did not affect them because they Qake care of their business. Ó One student articulated his frustration which was directed at the Board of Education representatives. He asked, **O**vhy do they even look at these test scores and show them at meetings? They don $\tilde{\mathbf{Q}}$ ever come up with a plan. $\acute{\mathbf{Q}}$ Other participants offered the following responses:

¥ **0** think it**0** frustrating, why can**0** some students get their stuff together?**0**

¥ ÖDur test scores wouldnÕt be that low if we applied ourselves, but we donÕt because we think that we donÕt have to because weÕte Black and thatÕs what people expect anyway.Ó

teacher keeps the class exciting, then I will stay up.Ó It appeared from the focus group discussions that these African American students were not suffering from a lack of sleep, but from boredom.

It was reassuring to know the African American high school students in this study recognized the factors that influenced their success. During the focus group discussion, the students expressed success in high school was Övery importantÓ to their mothers; however, the father figures in their lives were not as engaged in their success. The students understood that their mother would contact teachers or administrators if something went awry in the classroom, which would result in a swift response in correcting the situation. It appeared that these students possessed a healthy respect for their mothers, which encouraged them to have a positive attitude and the motivation to succeed in school.

Most of the participants in this study understood they must attend college to be successful in life. However, at times they felt counselors and administrators did not take a college education for them seriously. This particular school does have several programs and resources in place for low-income and potential first-generation college students. These programs give high school students the opportunity to visit colleges, to job shadow, to attend financial aid workshops, and to participate in community service.

The students involved in th4 (timesTJ T*i8ny)-24 (servichc [(pr5nr n her)-2mr24 (in)-24 s)-24 (rcrollTs9tTmo8ny)

7) Have you attended North High School for all of your high school years? YesNo If no, list other schools you have attended:
8) What is your cumulative grade point average (GPA)? 4.03.0-3.92.0-2.91.0-1.9lower than 1.0
9) What would be your ideal cumulative GPA? 4.03.0-3.92.0-2.91.0-1.9lower than 1.0

10) What level of education would you like to complete?

Appendix C

Focus Group Questions Topic: Factors that impact success:

- 1) Do you receive assistance with your homework assignments? If so, from whom?
- 2) What experiences do your teachers provide that motivate you to want to come to school? If not, what donOt they do?
- 3) Describe the ways your culture is appreciated while at school?

Topic: Factors that impact engagement and disengagement

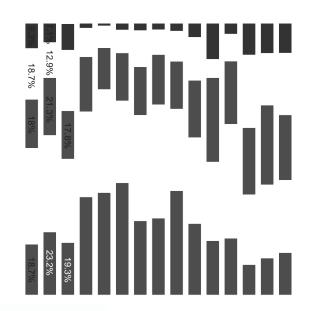
- 1) What are the reasons why African American high school students drop out of school?
- 2) Have you ever contemplated dropping out of school? If yes, why? If no, why not?
- 3) What do you like most about attending your school?
- 4) What, if anything, do you dislike about attending your school?
 - a) How does what you dislike at school impact your success?
- 5) What would you say is one of the most important components of instruction?

Topic: Student Perceptions

- 1) Think about your favorite teacher; why is this person your favorite teacher?
 - a) Does your favorite teacher impact your performance in school? If so, how?
- 2) Think about your least favorite teacher; why is this person your least favorite teacher?
 - a) Does your least favorite teacher impact your performance in school? If so, how?
- 3) If someone is treated fairly by school authorities; what would you say constitutes fair treatment?
 - a) Do you feel you are treated fairly by school authorities?

- 4) In your opinion, how can the public school system better prepare African American students for college?
- 5) How do your parents get involved in your education?
 - a) Based on your response, in what ways would you like for your parents to be involved in your education?
- 6) How important is it to your mother/father that you do well in school? How does this impact your performance?
- 7) How does your parentsÕ involvement or lack thereof, impact your performance?

Appendix D



Appendix E

Dear Parent.

Your student is invited to participate in a study of African American student performance in public high school. I hope to learn the following:

- ¥ Factors that impact African American high school student success
- ¥ Factors that impact African American high school student engagement and disengagement in classroom and school activities
- ¥ What African American high school students perceive to be the factors that impact their success

Your student was selected as a possible participant in this study because he/she is an African American high school student at the focus school for this research; ultimately, he/she will participate in this study as one of 12 participants. If he/she decides to participate, they will attend all three (3) group discussions that will focus on the purposes stated above. The focus groups will be held during the Institute Study Hall period during the week of April 19, on Monday, April 19, Wednesday, April 21, and Friday, April 23. The focus groups will be held at North High School in the conference room of room 106. Participation time will amount to three (3) hours.

Participants will be provided with a snack during each focus group; the snacks and beverages will be provided by Ms. Wren. In addition, there will be a drawing held for participants who attend all three (3) focus group sessions; three (3) students will be eligible to receive a \$5.00 gift certificate to McDonaldÕs, which will be provided by the group leader. Winners of the gift certificate will be randomly selected.

This research will be completed on a specific population of local African American high school students; as a result, the findings will be generalized to the local high school students. Therefore, the results of the completed research will illuminate issues related to local African American high school student success. The findings may enhance the impact of local intervention programs by providing coordinators with the knowledge and resources to assist African American high school students. In addition, these results will equip parents and teachers, who have an avid interest in African American high school student success, with the knowledge of tools needed to help African American students succeed.

Personal or sensitive information about the subject and the subjectÕs family is requested (i.e. student grade point average and family educational

Research Papers

background). If students begin to feel uncomfortable You will be given a copy of this consent form to about topics being discussed, they are free to with drawep.

from the focus group at any time and are free to rejoin the group when that particular topic is finished being discussed.

Any information obtained during this study in which your student can be identified will remain confidential and will be disclosed only with your permission. Participation in this study is entirely voluntary. Your studentÕs decision whether or not to participate will not effect his/her future relations with Student Assent Form Wichita State University and/or Wichita North High

any time without penalty. If you have questions pertaining to your students Participation in this project is voluntary and I have rights as a research subject or about research-relatedeen told that I may stop my participation in this injury, you can contact the Office of Research Administration at Wichita State University.

Your student is under no obligation to participate in this study. Your signature indicates that you have Name read the information provided above and have voluntarily decided to participate. This page to be signed by parent/guardian. Second page to be signed by participant.

Signature of Parent or Legal Guardian	Date	
Signature of Parent or Legal Guardian	Date	

School. If you agree for your student to participate in I have been informed that my parent(s) have given this study, they are free to withdraw from the study attermission for me to participate, if I want to, in a study concerning

> study at any time. If I choose not to participate, it will not affect my grades in any way.

> > Date

A Study Investigating the Relationship Among Stressors, Academic Achievement, and Thinking Styles of Both Traditional and Non-Traditional College Students

Mani Souriya,McNair Scholar Linda Bakken,EdD, Research Mentor

Abstract

ALTHOUGH most college students (traditional and non-traditional) share one common goal of graduation, achieving the goal may be problematic for some students. It is difficult to identify why some college students persevere and others drop out because there are diverse variables associated with college success. The literature indicates that stressors, academic achievement, and thinking styles affect studentsÕ success. Differences in thinking styles such as thinking at the abstract level as opposed to thinking at the concrete level may be important factors in the decision to achieve and remain in college. Considering that thinking styles may influence academic achievement and/or stressors, this study addresses the following question: Was there a correlation among thinking styles, stressors, and academic achievement for both traditional and non-traditional students? The results of the current study indicated no significant relationship between thinking sty2 Tc T* [(re)Tstudentollege non-traditional students. It was concluded that a significant positive relationship existed between age Therefore, the research question for this study will and GPA, in that as age increases, the GPA increases, Ols there a relationship between stressors, significant finding in support of this hypothesis is thattype of students (traditional or non-traditional)?Ó non-traditional college students more often endorse a learning goal orientation, utilize task-oriented coping, and report higher grade point averages.

Thinking Styles

It appears then that stressors and academic in school. In addition, Morris, Brooks, and May (2003) indicated that how a student thinks or individual learning styles affect his /her grade point average. Perhaps how students think or learn may predict how well they may perform in college. Price were non-traditional students. The majority of the between the differences in learning styles, anxiety levels, and coping techniques in traditional (<25 years) versus non-traditional (25 or older) community college students. One approach Price followed in developing an instrument to examine these correlations was PiagetÕs theory of cognitive were freshman or sophomores, which almost 2/3 concrete, transitional, or formal. Price discovered the following correlations in his study:

- 1. In analyzing traditional learners, a significant high anxiety level and their use of negative coping techniques.
- 2. Transitional learners displayed a positive coping skills between the traditional and nontraditional students.
- 3. Traditional students designated as concrete learner had a significant correlation between coping skills.
- 4. There were no other significant differences anxiety levels of coping skills.
- 5. Non-traditional students who were transitional learners showed no significant differences.

Purpose and Rationale

Current research indicates stressors, academic beyond the scope of this paper to determine the relationships of these three variables regarding students staying in college. However, it is beneficial directions included addressing stress factors that

other and thus impact students O decisions to graduate. Morris, Brooks, & May (2003) suggested that the most addenic achievement, and thinking styles based on

Methodology

Participants

Participation was voluntary and participants were offered extra credit from five undergraduate classes from the college of education. The participation rate achievement are important factors influencing successes approximately 75%. The convenience sample for this study consisted of 93 college students (78 females and 15 males) from the College of Education. Student-disclosed demographic data were selfreported. Fifty-seven were traditional students and 36 (1998) hypothesized that there would be a correlation tudents were European Americans at a frequency of 81. There were three African Americans, seven Latino Americans, and one Native American. Fifty students reported single status, 38 marital status, and 6 divorced (14 indicated they were parents). Fifty-three percent were juniors, 40% seniors, and remaining thinking, which identifies students\(\tilde{O}\) thinking style as(67%) indicated their parents have had some college.

Instruments

Stressors were measured using Lifestyle Habits correlation was found between formal learners Questionnaires from Coppock (1998); this consisted of 30 questions on a Likert-scale to measure the stress level of college students. Thinking styles were measured using the Cognitive test (Fun and correlation between anxiety levels and negativeChallenging Puzzles), from Bakken (2001) and consisted of 21-item multiple-choice Piaget test. The authors provided data on validity and reliability of this instrument (see Bakken, Thompson, Clark, Johnson & Dwyer, 2001). Scores ranged from 1-10 concrete learning style and the use of negative for Concrete-Operations, 11-13 for Transition-Formal Operations, and 14-21 for Formal Operations. Academic Achievement was taken from indicated in traditional students learning styles, the demographics to measure the grade point average of the college students. The Statistical Package of Social Sciences (SPSS) downloaded in the computer was utilized to analyze data.

Procedure

The participants from five different classes of 300achievement, and thinking styles affect retention. It is evel educational psychology classes were told that the purpose of the study was to investigate the factors that affect studentsÕ success in college. Specifically, the determine if these three variables are related to each ollege students face and the ways that they think. The packets were distributed in a timely manner, and participants were informed of what the packets the questionnaire at home (approximately 45 minuteschievement, and thinking styles. This study found following week.

Results

The most commonly used descriptive statistic of correlation is the Pearson Correlation Coefficient. used to address the research question: Is there a and thinking styles in type of students (traditional or non-traditional)? Table 1 presents the means and standard deviations for thinking styles, stressors, and academic performance between the two types of academic achievement based on type of students.

Table 1 Means and Standard Deviations for GPA, Stressors, and Thinking Styles (N=93)

Variables	Mean	Standard Deviation
GPA	3.4	.36
Stressors	72.12	5.10
Thinking Styles	17.84	2.48

Data Analysis

Correlational analyses. A Bivariate Correlations, uldinghita S Sajors, w-66q-16.7N3c T* [(could)-24 (have)(acade PearsonÕs correlation coefficient, revealed no achievement, and thinking styles with type of students (wer)16 tnt found types of

T-test analysis independent samples t-test revealed a significant difference between gender and grade point average, t (88) =-2.872\$,.05. The mean grade point averages were \$D9.85) for males and 3.465(D=.35) for females (see figure 1).

Discussion

The results of the present study did not discover a consisted of. Each participant was asked to completeignificant relationship between stressors, academic were required) and to bring responses back by the that these three variables have no relevance to college studentsÕ academic performance. However, there was a significant difference between gender and grade point average: The majority of female students were found to have higher grade point average than male students. The majority of the students scored 17 on Because it is most appropriately used with interval dathe cognitive test, which puts them under the learning the Pearson correlation coefficient was the statistical testegory of Formal Operations; this resulted in little variance among the learning styles of the college relationship between stressors, academic achievemenstudents. As far as academic achievement, most of the college students possess a 3.0 or above grade point average, which again indicates few differences of college students. The finding of the stressors variable indicates no differences among the college students. Therefore, this study did not find a relationship between stressors, academic achievement, and thinking styles.

Limitations

One of the limitations of this study is that all participants were education majors, which may not be generalizable to the general population. The study could have included classes from different courses, as only the 300-level educational psychology classes were being examined. The participants were all from

significant correlations among stressors, academic peed-24 (clamoy)-24 (is)-24v-24 (did divistat-24 (type(to))-24v-24

ge, thinr iuT.icp ajors, w-66qnt hithithe Sajorsl, w-66qa, coul

African Americans and the Need for Greater Prevalence in the Newsroom

Martecia Belk.McNair Scholar Patricia Dooley, PhD, Research Mentor

Summary

aspect of our society. We depend on the news for other things.

Since the news is such an integral part of our by a vast array of people so different stories are allowed the respect and insight that they deserve. this to happen, newsrooms need to be diversified. Accordingly, African Americans have different should be considered a valuable resource in the newsroom (Collison, 1998).

African Americans are one of the underrepresented groups in the news media. They need to be more prevalent in the media so stories receive fair treatment, have a different perspective, are not negative and do not single out African Americans (Collison, 1998). Unfortunately, some newspapers only hire a few blacks. Though some African Americans are present in the newsroom, the opportunity to get varied opinions on issues and For the most part, the blacks working at these newspapers appear to mainly cover Oblack stories Oevents; its workers should represent the many (Fitzgerald, 2003), and their input and insights are often not included in other stories or decisions that affect how the news is presented.

African Americans should not only report black stories; they should report other stories as well (Prince ews covers. 2002). Only covering stories that relate to black people can put extra stress on black reporters (Prince, 2002). African American reporters are not supposed to be stories that relate to and can effect them (Collison, 1998). Black reporters are also needed to aid white and racial issues (Takahashi, 1992). White reporters 288w3/purl=rcl> need the insight of black reporters to ensure that certain stories do not offend black people (Fitzgerald, Demos?'Editor & Publisher. 14 April 2006ac. 2003). As a result of not having enough African Americans in the news media, the media seems to only arch 2004. http://web3.infotrac.galegroup.- be speaking in one voice instead of a multicultural oneom/itw/infotrac/956/354/74493288w3/purl=rcl> (Numbers Are Up, 2002).

because they can help to change the image and Reporters. Editor & Publishe Sept. 1992 Informac.

portrayal of African Americans in the mass media IT is a known fact that the news is a very important (Jackson, 1992). Because newsrooms are obsessed with crime reporting and many crimes occur in the information, education, entertainment and a host of African American community (Fitzgerald, 1992), the images of blacks that are shown by television stations, news media and news reports are often negative world, it is very important that the news is presented (Jackson, 1992). Blacks are portrayed as troubled athletes, jailbirds, drug dealers and a host of other Foregative things (Jackson, 1992). Furthermore, crime coverage rarely includes factors such as educational neglect, racism and economic inequality (Fitzgerald, experiences and perspectives than do other races a2603; the people involved are shown just as they are. leaving the audience to guess and stereotype their history, family, and general background. Unfortunately, unless they are involved in a violent crime, news organizations rarely cover lower class members of any race (Fitzgerald, 1992).

Since the news is such an important part of our lives, it is very important that we make sure the news is presented in a fair and favorable fashion. Newsrooms needs to be diversified so that the audience has the ratio to other workers is very low (Fitzgerald, 2004). stories that are covered in different angles. The news covers a diverse array of issues, perspectives and dimensions of life that are covered. There should be almost as many different races of people and people from different backgrounds working in the mass media and the newsroom as there are events that the

Bibliography

- 1. Collison, Michelle N-K. ODiversifying the biased, but hostile feelings can emerge when they coreurth Estate. Black Issues in Higher Education, 6 Aug. 1998.Infotrac. Wichita State University Library, Wichita, Kansas. 15 June 2004. http://web3.- reporters who are covering controversial, complicated infotrac.galegroup.com/itw/infotrac/956/354/74493
 - 2. Fitzgerald, Mark. "Are Editors Dazed by the Wichita State University Library, Wichita, Kansas. 8
 - 3. Fitzgerald, Mark. OCoverage complaints: L.A. It is important to have African American reporters, Riot Coverage Assignments Frustrated Black

Automated Aerial Refueling

Norma V. CamposMcNair Scholar Jennifer HensonMS, Research Mentor James MurrayMS, Research Mentor NASA Dryden Flight Research Center, Edwards, California

Summary

THE objective of the NASA Dryden Flight Research CenterÕs Automated Aerial Refueling (AAR) project is to define a dynamic drogue model that predicts the behavior of a hose and drogue configuration. This intended to be done by isolating the effects of variables such as flight conditions, hose effects, tanker and aFi(16 (.0 (7i -0.00anr(aFi(16 (st-23r)]TJ /T1_3 1 Tf -0.23 (aFi(16 (.0 (7i .1 Tc 0 -1.Tc 0 -1.TcwFi(16 (.0f-0.00anr)))).

is sucfroram4 (howhicight)-20.ect Cnr(a/w)24 (of)-eam

Islam in North America: A Study of the Moorish Science Temple of America and the Nation of Islam

Dorine Douglas-BeyMcNair Scholar Anna ChandlerEdD, Research Mentor

Summary

MY research discusses the movements of the Moorish American Moslems and the Nation of Islam. The founders and history of each movement are examined and compared. Furthermore, my research provides a resource for understanding the historical, spiritual, cultural, and political influences of the descendants of slavery.

According to estimates from the year of 2000, there are eight million Muslims currently residing in America. The states with the largest Muslims populations are New York (800,000), California (1 million), and Illinois (400,000), and 85-90% of these Muslim populations are Black. The ethnicity breakdown for the Muslim religion is as follows: Black Americans comprise of 42% of Muslims; Asian Muslims comprise 25%, Arab Muslims make up 12%, and the remaining 21% of Muslims are from Iran, West Africa, Southeast Asia, Eastern Europe, and Caucasians (McCloud, 1995).

Moorish Science Temple of America

Movement

The movement of Moorish Science Temple of America (M..S.T. of A.) was founded in 1913 A.D. by Prophet Noble Drew Ali and is present esearttT* [(Pr)-25 (o)Muslims; AsianleaTJ 0hip (M..S.T12%Shei4 (New) 12%r

and safety from the occurrences of racial tension, mutilation, and lynchings by the Ku Klux Klan. The Nation of Islam is the most popular and most documented community of the early period of African Americans.

Members

There were more than 40,000 members in the NOI during the time of Malcolm X. Today, there are more than 5 to 6,000 followers and between 150,000 and 300,000 people who have joined but are less involved with the movement. The members called OBlacksO direction during the time of racial are to use X at the end of their names to denote Americans. The NOI have real estate and investments ovided vital information on two Islamic religious scattered across America.

Beliefs

The Nation of Islam believes ThE HOLY QUR-AN, the lost identity of the so-called blacks in America and, although they do not follow the teachings of prophet Mohammad, they believe in Allah and of the two groups. contend that W.D Fard was AllahOs messenger to them and that Islam is the religion of Salvation and truth. References Members of the Nation of Islam refer to themselves Asba, II. 2003, April. ÒExamining the Black Muslim African American Muslims and also use the name Black Muslim. Though the NOI uses the Muslim title, it deviates radically from the Islamic teachings and Hakim-Bey, H.Y. 1997. OMoorish Paradightho most of Elijah MuhammadÕs teachings are not accepted by Muslims in the East or Moslems in atlantis.com/jmp1/. America. The core philosophy of the Nation was characterized by a combination of Messianism and a form of Chiliasm. They believe Muslims should nevelKoszegi, M.A., and Melton, J.G. (eds.). 1982am in be the aggressor. Obut fight in the way of Allah with those who fight against you. Ó They believe the Bible Garland Publishing, Inc. has been distorted. They feel that man has the abilitMahomet, B. 1940, July. OLost/Found Moorish Time to correct man. They believe that European people are responsible for their condition, have radical of Negro Hist205y 3. point-of-view concerning Europeans, and stress the McCloud, A.B. 1995African American Metamorork & need for equal justice under the law. The NOI rejects London: Routledge. any form of integration under the constitution of the Pimienta-Bey, J.V. 2002Pim. U.S. They are opposed to intermarriages and believe Islam should be taught without suppression or

Goals and Objectives

hindrance. (McCloud, 1997, p. 28-29).

The Nation of Islam desired to build a visible and viable nation at a time when Blacks were struggling with housing and unemployment. The goal was to provide a place of belonging with economical growth development at the time of depression and discrimination to offset the exploitation of Blacks. They also promote businesses and provide a plan for a

growth of nation--liberation seasoned with hatred (a hatred they feel is justified), the intrinsic superiority of the black race, self-respect, and self-sufficiency through business enterprises. They promote the concept that Black men are really gods, and aspire to attain an all-black state of their own.

Conclusion

Despite their differences, both the Moorish Science of America and the Nation of Islam believe that Allah is God. They both came to give the sotension and discrimination, although the messages fragility of existence in the United States for African and uplifting acts to the OBlacksO are different. I have movements in America, and I have provided an understanding on the influences of economical and social philosophical development. I gave reference to and compared significant differences and similarities

> Movement: The Nation of Islam.Ó http://www.believersweb.org/view.cfm?ID=558. Journal of Moorish PatadioInttp://www.mu-Hasan, A.G. 2002. American Muslimshe New Generation (42) New York & London: Continuum North America: A Sourcebook. New York & London: Lines in the Wilderness of North Americacónnal

The Ways in Which Internet2 Can Enhance Undergraduate Research

Stephanie KirschMcNair Scholar Li Jia,PhD, Research Mentor

Summary

THE future of the Internet looks bright to those who are looking. Sept. 6, 2001, marked a very important milestone for the Wichita State University Campus. That was the date that the campus was officially turned on to Internet2. That was also the day when Wichita State took its place in the global research community.

Breast Cancer Prevention by High Antioxidant Wheat

Vanessa A. MelendeMcNair Scholar John Carter.PhD. Research Mentor

Summary

women, most individuals who get breast cancer will animals that develop breast tumors, reduce the research continues to show that breast cancer is on the tumors. the most preventable of all diseases, in large part because diet and lifestyle play a striking role in the significant, positive impacts. First, the scientific likelihood of its development (Carter, 2000). Breast findings of this study can be used to make dietary cancer will be diagnosed in hundreds of thousands of commendations for humans. The euthanized individuals this year, claiming the lives of 21% of its victims. Our research chose to focus on factors in breast cancer influenced by diet, mainly wheat.

Wheat has been gaining considerable interest in the prevention of diseases like cancer because of its high level of antioxidants. Of all the grains, wheat has the highest level of antioxidants. Wheat has actually been found to inhibit tumor cell growth in human breast cancer (Xu et al. 1999). Another study found that as the level of wheat in the diet of rats increased, the number of breast tumors decreased (Cohen et al, 1996). Dietary wheat has also been shown to have an effect on estrogen excretion, resulting in lowered estrogen levels in the blood, thus decreasing exposure to estrogen and reducing the risk for breast cancer (Arts et al, 1992).

We hypothesized that regular consumption of high antioxidant wheat would decrease the risk of breast cancer in mice. Ike wheat, which is a variety of wheat grown in Kansas, will be used in this study. 130 female NEU mice will be randomly assigned to dietary groups consisting of four different wheat concentrations (0, 8, 16, and 32 percent wheat). The remaining portion of their diet will consist of a standard laboratory rodent formulation. After 19 weeks on their diets, they will be euthanized and breast tumors will be counted, measured, and analyzed for statistical significance.

As stated earlier, diets high in antioxidants have been shown to provide substantial protection against the development of breast cancer in laboratory rodents. Based on our previous study on colon cancer, lke wheat was shown to significantly reduce the number and size of intestinal tumors in mice, compared to mice fed a standard laboratory rodent diet or a diet containing low antioxidant wheat.

Therefore, we predict that lke wheat will also have a significant effect on breast cancer. The expected

outcomes for this investigation are that the WHILE breast cancer is a disease that affects men and oxidants in like wheat will reduce the number of not have the gene that causes the disease. In fact, number of tumors per animal, and reduce the size of

The outcomes of this project will have several



Research Summaries

novels as David BradleM@sChaneysville Incident The trend has been to focus on many aspects of slavery, including runaway slaves, newly freed slavewhath subsequent African American culture was Similarly, in literary criticism there has been a corresponding rise in contemporary study of the Middle Passage. Of those critics who study Johnson Middle Passage is not explored. Novels studied to some focus has been on the ways in Miriche PassageassageCharles Johnson, raise questions about critics have comparediddle PassattheToni MorrisonÕBeloved.

African American culture began with the cruelty, degradation, and inhumanity of the Middle Passage, the past, we can understand the present better. The severe psychological and emotional aftermath of the Middle Passage undoubtedly affected the African slaves in how they lived their lives and raised their children, in turn affecting the African American

culture as a whole, both past and present. The Middle Morrison OBeloved, and Caryl Phill O Ossing the Rive Passage can be seen as the first stage of African American culture or the foundational experience on well as the forced migration of the Middle Passage, formed. The Middle Passage is a crucial moment in African American history; therefore, there is a gap in the understanding of African American culture if the reflects and differs from the traditional slave narrative frican American culture, how it was first formed, and genre and the slave-mutiny genre. In addition, manywhat todayOs scholars can learn from the experience. A more comprehensive understanding of African American culture can be formed through exploration of these questions. It can be seen that if we understand

Works Cited

Johnson, CharlesMiddle PassNager York: Atheneum, 1990.

Different Disciplines Identify Genius Characteristics to Answer the Question: Who is a Genius?

Salyi Vu,McNair Scholar Marlene Schommer-AikinsResearch Mentor

WHO or what a genius is can be difficult to define. The concept of genius was evident over 2000 yearscharacteristics unique to disciplines, a One-Way God-like individuals with mystical powers/abilities. According to New Webster Os Expande (2000 ct) in the ry word genius usually refers to Oa [person] with uncommon intellectual faculties: nature: peculiar or have an uncanny ability to think abstractly have determine what characteristics are common across anther Fields, and Habitual in Daily Routine. The disciplines and what characteristics are unique to disciplines. If there are common characteristics among those deemed as geniuses, could these characteristics exist within all of us? In the end, whop= .01), be published (over $\mathbb{E}[(4, 9)] = 6.429$, can be called a genius?

The proposed research population consisted of those who have either taught, or are currently teaching, in a discipline offered by one of the six colleges within Wichita State University. The total members (13 men and 5 women) whose in their respective disciplines. The main method for different at the .05 level (over $\Re (4, 9) = 3.717$, gathering information for this study was through phone surveys. The survey was comprised of four main questions. Participants were asked to identify their professional disciplines, how many years of experience they had in their specific discipline, to name someone--if they could--they would consider adaily routines. genius in their field, and their agreement on a 30previous survey Vu had conducted in 2002.

selected most often and combined characteristics withorm, being spontaneous and unpredictable, and of genius characteristics most common across Field and Inventive (93%); (2) Natural OGiftO or or Creative and Perseverance (71%); (4) Improvises when faculty reflect on their own disciplines, which Futuristic in Thought, and Discontent with Current Status of Field (64%).

ago in Greek and Roman literature in connection to ANOVA (Business vs. Education vs. Engineering vs. Health Professions vs. Liberal Arts and Sciences) for each low frequency characteristic was conducted. Among all of the low frequency occurring characteristics, only five characteristics were found to character (p. 116). Many who are creative, inventive significantly different between disciplines. These characteristics included: Formal Education, been called geniuses. The purpose of this study is to bublished, Encouragement, Capability of Critiquing majority of Liberal Arts and Sciences disciplines (8/9) believed that geniuses in their disciplines did not have to have a formal education (overfa(4, 9) = 6.429, p=.01), or have encouragement from others in their respective fields to be considered a genius (dverall (4, 9) = 6.429, p = .01). In addition to this majority, the participant from the Health Professions discipline also agreed that being capable of critiquing other number of participants in this study was 18 employefilelds was not an important trait of geniuses in her field (overallF(4, 9) = 5.886, p = .01). The responsibilities included teaching at least one courseharacteristic Habitual was found to be significantly p< .05). Both disciplines within the college of Engineering and one Liberal Arts and Sciences

In order to test whether or not there were genius

item list of genius characteristics developed from a participants were also asked if there were any other characteristics not listed that they believed geniuses in Examination of descriptive statistics indicated that their disciplines possessed. Five other characteristics there was no genius characteristic in common amonwere named. These characteristics included: the ability the participants interviewed. Because of the small to talk about the discipline in laymen terms, having sample size, we focused on characteristics that wer@courage to do something differentÓ from the accepted similar frequencies into groups. The top four groups capable of combining Opersonality along with technical strengthÓ when working within the field.

participants. These three participants did not believe

that geniuses in their disciplines are habitual in their

discipline disagreed with the other eleven

In addition to the 30-item list provided,

disciplines are as follows: (1) Dedication/Passion for In essence, the strongest findings of this study are that having a strong dedication/passion for a field and Talent, Insightful, and Curious (86%); (3) Innovative being inventive are the first things that come to mind depicts a widespread notion of how many identify

Research Summaries

have passion for a field will most likely spend a great These findings should be considered cautiously number of days, months, and even years working towards a goal that would prove beneficial to that field. Colleagues as well as students in that disciplingummer hours. Another limitation includes the fact will undoubtedly hear about this individualOs contributions whenever the history of that field is discussed in length. Likewise, those who are inventive invention inventive i can be identified and remembered as geniuses by others because they have left something behind thathe number of educators surveyed to determine if future generations can see as well as touch.

Despite the limited findings of this research, the study of geniuses and genius characteristics is an important one. Genius characteristics hallmark success and are associated with successful people studies including the five additional characteristics Therefore, the data collected could be useful in assisting instructors by providing them with a methodonsidered to be genius characteristics by others. for building confidence in classrooms. On a similar note, returning adults and traditional students, who possess similar characteristics, will find encouragement in understanding that they also have Florida: Paradise press, Inc., 116. the opportunity to be successful.

because they were based solely on responses received from volunteers who could be contacted during the that it must not be forgotten that these perceived genius characteristics are based on opinions. Therefore, causal

Future analyses should be conducted to increase these results can be replicated. A more centralized study focusing on only one college or discipline at a time would be more useful when analyzing genius characteristics for different college types. Other named should also be carried out to see if they are

References

New Webster Os Expande (1210 10ti) or Nation,

The Effects of Creatine on Anaerobic Power in College-Aged Individuals

Koya Webb, McNair Scholar Michael RogersPhD, Research Mentor

Summary

CREATINE is an amino acid, the building blocks that make up proteins. Creatine in the form of store of energy in muscle cells. During intense exercise lasting less than half a minute, phosphocreatine is broken down to creatine and phosphate, and the energy released is used to regenerate the primary source of energy, adenosine affect sprint cycle performance. triphosphate (ATP). Power output drops as phosphocreatine becomes depleted, because ATP cannot be regenerated fast enough to meet the during sprinting. Extra creatine in the muscle may also increase the rate of regeneration of phosphocreatine following sprints, which should mean less fatigue with repeated bursts of activity in placebo (# 9) group. Using a double-blind training or in many sport competitions. The million dollar question is OCan you get a bigger store of is ÒYes.Ó Furthermore, the additional creatine may or creatine monohydrate (20 grams per day) improve sprint performance and lean tissue.

In creatine studies of preoperative and postoperative patients, untrained subjects, and elite for up to a year, the only noted side effect of the amino acid has been weight gain (Balsom1995). Most studies indicate that short-term creatine supplementation increases total body mass, by 0.7 to 1.6 kg. With longer use, gains of up to 3 kg more than in matched control groups have been reported. The two prevailing theories are that creatine supplementation promotes either water retention or protein synthesis. More research is needed before we can be certain about the contribution each of these processes makes to the weight gain.

Additionally, there have been some claims that athletes training hard in hot or humid conditions experience severe muscle cramps when taking creatine, and the cramps have been attributed to overheating and/or changes in the amount of water or salts in muscle. However, no study has reported that creatine supplementation causes any cramping, or a greater incidence of muscle strains or pulls. Some concern has also been raised regarding the effects of

creatine supplementation on kidney function. It has further been suggested that creatine supplementation could suppress the body's own creatine synthesis. phosphocreatine (creatine phosphate) is an important Currently, there is a lack of information available regarding the effects of creatine on sprint performance in college-aged individuals. Therefore, this study sought to determine if five days of creatine supplementation in college-aged individuals would

Eighteen (9 males, 9 females) college students ages 20-26 years (22.2 \pm 2) were recruited from the university population to participate in the study. A demand of the exercise. It follows that a bigger storedouble-blind, placebo-controlled design was used in of phosphocreatine in muscle should reduce fatigue this study. Subjects were grouped according to sex, divided into ranked pairs based on peak scores obtained during a 30-second cycle ergometer sprint, and randomly placed into a creatine (9) or a procedure, subjects were given a container of powdered grape drink mix containing a five day creatine and phosphocreatine in muscle? Ó The answerply of either maltodextrin (20 grams as placebo)

(Phoenix Laboratory, Hicksville, NY). Pilot work indicated these mixtures were unidentifiable by color, texture, or taste. The five day dosage regimen wastexturQ-bl athletes taking creatine dosages of 1.5 to 25 g per daycrcrT* [(oro002,cipate)-24 (in)x supplemef(five)-24 (day)]

4hou9 (eutpuaste.ae16 ation)-284 theWa

thec T19924